

Nest site characteristics, patterns of nest reuse, and reproductive output in an Arctic-nesting raptor, the Rough-legged Hawk

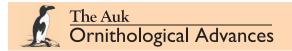
Author(s): Andréanne Beardsell , Gilles Gauthier , Jean-François Therrien , and Joël Bêty Source: The Auk, 133(4):718-732. Published By: American Ornithological Society <u>https://doi.org/10.1642/AUK-16-54.1</u> URL: <u>http://www.bioone.org/doi/full/10.1642/AUK-16-54.1</u>

BioOne (<u>www.bioone.org</u>) is a nonprofit, online aggregation of core research in the biological, ecological, and environmental sciences. BioOne provides a sustainable online platform for over 170 journals and books published by nonprofit societies, associations, museums, institutions, and presses.

Your use of this PDF, the BioOne Web site, and all posted and associated content indicates your acceptance of BioOne's Terms of Use, available at www.bioone.org/page/terms_of_use.

Usage of BioOne content is strictly limited to personal, educational, and non-commercial use. Commercial inquiries or rights and permissions requests should be directed to the individual publisher as copyright holder.

BioOne sees sustainable scholarly publishing as an inherently collaborative enterprise connecting authors, nonprofit publishers, academic institutions, research libraries, and research funders in the common goal of maximizing access to critical research.



RESEARCH ARTICLE

Nest site characteristics, patterns of nest reuse, and reproductive output in an Arctic-nesting raptor, the Rough-legged Hawk

Andréanne Beardsell,¹ Gilles Gauthier,¹* Jean-François Therrien,² and Joël Bêty³

¹ Département de biologie & Centre d'études nordiques, Université Laval, Québec, Québec, Canada

² Hawk Mountain Sanctuary, Orwigsburg, Pennsylvania, USA

³ Département de biologie & Centre d'études nordiques, Université du Québec à Rimouski, Rimouski, Québec, Canada

* Corresponding author: gilles.gauthier@bio.ulaval.ca

Submitted March 8, 2016; Accepted June 10, 2016; Published August 24, 2016

ABSTRACT

Physical characteristics of nest sites are thought to influence their use by birds and the outcome of breeding attempts. The presence of preexisting nesting structures can also be an important factor influencing reuse patterns and reproductive success. We examined the relationships between nest-site physical characteristics, patterns of nest reuse, and reproductive output in Rough-legged Hawks (Buteo lagopus) breeding in the Canadian High Arctic. Because this species is a rodent specialist, we also examined the effect of variation in lemming density, their primary prey, on reproductive output. We monitored 109 nesting attempts over a 9 yr period and sampled physical characteristics of 87 known nesting sites in 53 territories on Bylot Island, Nunavut, Canada. The probability that a nest was used by a breeding pair increased with the distance to the nearest breeding conspecific, for nests sheltered by an overhang, and with lemming density. Hawk nests inaccessible to foxes and facing away from the north were associated with high reproductive success. Reproductive success was also positively related to summer lemming density and negatively related to rainfall. Our results suggest that nest-site physical characteristics that offer a favorable microclimate and protection from weather and predators provide the highest-quality sites. We observed a high level of reuse of preexisting nests and previously occupied territories, which is indicative of site fidelity by individuals. Hawks that bred in a newly built nest had similar clutch size and hatching date compared to those that used preexisting nests, which suggests that building a new nest entailed no short-term reproductive costs. Reproductive success was nonetheless reduced for birds breeding in new nests located in newly occupied territories compared to those nesting in previously occupied ones, which suggests that a high proportion of pairs in new territories were young birds or that some of these sites were of low quality.

Keywords: Arctic, breeding success, *Buteo lagopus*, cliff-nesting raptor, lemming abundance, nest and territory occupancy, predator accessibility, rainfall

Caractéristiques du site de nidification, patrons de réutilisation d'un nid et succès reproducteur chez un rapace nichant dans l'Arctique, la Buse pattue

RÉSUMÉ

Les caractéristiques physiques des sites de nidification peuvent influencer la probabilité qu'ils soient utilisés et l'issue des tentatives de reproduction. La présence de structures de nidification préexistantes peut également être un facteur important influençant les patrons de réutilisation de celles-ci et le succès reproducteur des oiseaux. Nous avons examiné le lien entre les caractéristiques physiques du site de nidification et la réutilisation d'un nid et d'un territoire sur le succès reproducteur de la Buse pattue (Buteo lagopus) nichant dans le Haut-Arctique canadien. Puisque cette espèce est considérée spécialiste des rongeurs, nous avons aussi examiné l'effet de la variation de la densité des lemmings, leur proie principale, sur le succès reproducteur. Nous avons suivi 109 tentatives de nidification sur une période de 9 ans et échantillonné les caractéristiques physiques de 87 sites de nidification au sein de 53 territoires à l'île Bylot, NU. La probabilité gu'un nid soit utilisé par un couple augmentait avec la distance du nid actif le plus proche, la présence d'un surplomb au-dessus du nid et la densité des lemmings. Les nids de buses accessibles aux renards et orientés vers le nord étaient associés à un moins bon succès reproducteur. Le succès reproducteur était aussi positivement relié à la densité estivale de lemmings et négativement relié aux précipitations. Nos résultats suggèrent que les caractéristiques physiques du site de nidification offrant un microclimat favorable et une protection contre les intempéries et les prédateurs reflètent des sites de haute qualité. Nous avons observé un haut niveau de réutilisation des nids et territoires précédemment occupés ce qui serait un indice de fidélité des individus au site de nidification. Les buses qui ont niché dans un nid nouvellement construit avaient une taille de ponte et une date d'éclosion similaires à celles ayant utilisé des nids préexistants, ce qui suggère que la construction d'un nouveau nid n'entraîne pas de coût à

court terme sur la reproduction. Le succès reproducteur était néanmoins plus bas dans les territoires nouvellement occupés comparativement à ceux précédemment occupés ce qui suggère qu'une forte proportion des oiseaux établit dans les nouveaux territoires étaient jeunes et inexpérimentés ou que certains de ces sites étaient de qualité inférieure.

Mots-clés: abondance des lemmings, accessibilité aux prédateurs, Arctique, *Buteo lagopus*, occupation d'un nid et d'un territoire, pluie, rapace nichant sur des falaises, succès de reproduction

INTRODUCTION

The physical characteristics of nest sites can strongly influence the success of breeding attempts through variations in predation risk (Martin 1993, Velando and Márquez 2002, Mainwaring et al. 2014) and microclimatic conditions (Kim and Monaghan 2005, Fast et al. 2007, Robertson 2009). For instance, breeding success is generally higher for concealed nests or those located on sites inaccessible to terrestrial predators (Mallory and Forbes 2011, Haynes et al. 2014, Anderson et al. 2015). Similarly, exposure of the eggs and chicks to inclement weather such as rain can be reduced in nests that are protected by an overhang (Mearns and Newton 1988, Anctil et al. 2014), whereas nests with a southern exposure or those located at low altitude may provide a warmer environment for chicks in cold climates (White and Cade 1971, Poole and Bromley 1988a). Physical characteristics of nest sites that are positively associated with reproductive output should also be related to nestuse probability, unless high-quality sites are limited or cues used by birds to select nest sites are poor indicators of site quality (Donázar et al. 1993, Wightman and Fuller 2006, Bruggeman et al. 2016). Other environmental factors, besides nest site characteristics, that can also have a strong influence on reproductive success include food availability (Terraube et al. 2012, Therrien et al. 2014) and intraspecific and interspecific interactions (Hakkarainen and Korpimäki 1996, Sergio et al. 2003, Brambilla et al. 2006).

In species like raptors and long-legged waders, the same nest can be maintained and reused over several breeding seasons (e.g., Golden Eagle [Aquila chrysaetos], Kochert and Steenhof 2012; White Stork [Ciconia ciconia], Tobolka et al. 2013), sometimes up to a thousand years in extreme cases (Gyrfalcon [Falco rusticolus], Burnham et al. 2009). These nests, referred to as "ecological magnets" (Hickey 1942), constitute key resources for many species (Sergio et al. 2011, Jiménez-Franco et al. 2014a, Millsap et al. 2015), and reusing them can ultimately influence individual fitness (Tobolka et al. 2013). Indeed, nest building is considered energetically and temporally costly (Collias and Collias 1985, Mainwaring et al. 2014), and these costs can be reduced considerably if old structures are reused (Cavitt et al. 1999, Vergara et al. 2010). This can be especially important in species breeding at high latitudes where

the nesting period is short. However, the strategy of nest reuse has rarely been shown to influence reproductive output in raptors, though such studies are scarce (Kochert and Steenhof 2012, Jiménez-Franco et al. 2014a, 2014b). Nests that are consistently reused may also reflect high-quality breeding territory, and the presence of preexisting nesting structures may provide important cues that could be used by individuals settling in a new breeding area (Korpimäki 1988b, Sergio et al. 2011, Millsap et al. 2015).

The Rough-legged Hawk (Buteo lagopus) is a mediumsized migratory raptor with a circumpolar distribution that commonly breeds on cliff edges or along steep hillsides and can occupy the same nesting structure for many years (Mindell 1983, Bechard and Swem 2002). It is mostly considered a rodent specialist, though it can use alternative prey, such as ptarmigans, ducks, and hares, when rodents are scarce (Mindell 1983, Pokrovsky et al. 2014). Hence, the abundance of small rodents can be a major factor influencing this species' annual breeding density and reproductive output (Therrien et al. 2014, Terraube et al. 2015). Predation, geomorphological processes (e.g., slope failure), chilling, and food scarcity have been documented as major causes of breeding failure in the species (Swem 1996, Potapov 1997, Pokrovsky et al. 2012). Previous studies have mainly focused on the numerical and functional responses of this predator to prey availability (Wiklund et al. 1998, Sundell et al. 2004, Hellström et al. 2014, Therrien et al. 2014, Terraube et al. 2015), and few have examined the possible influence of other environmental variables on its reproduction (Potapov 1997).

The objectives of the present study were to investigate the effects of nest-site physical characteristics and other environmental variables on (1) nest-use probability and (2) reproductive output and (3) to evaluate potential fitness benefits of using a previously occupied territory or preexisting nesting structure in Rough-legged Hawks breeding in the Canadian High Arctic. We hypothesized that nest site characteristics offering protection from inclement weather (thereby providing a favorable microclimate) and from terrestrial predators would influence nest-use probability and reproductive success. We predicted that nests sheltered by an overhang, located at low altitude, oriented toward the south, more concealed, and inaccessible to Arctic foxes (*Vulpes lagopus*) would be more likely to be occupied by Rough-legged Hawks and

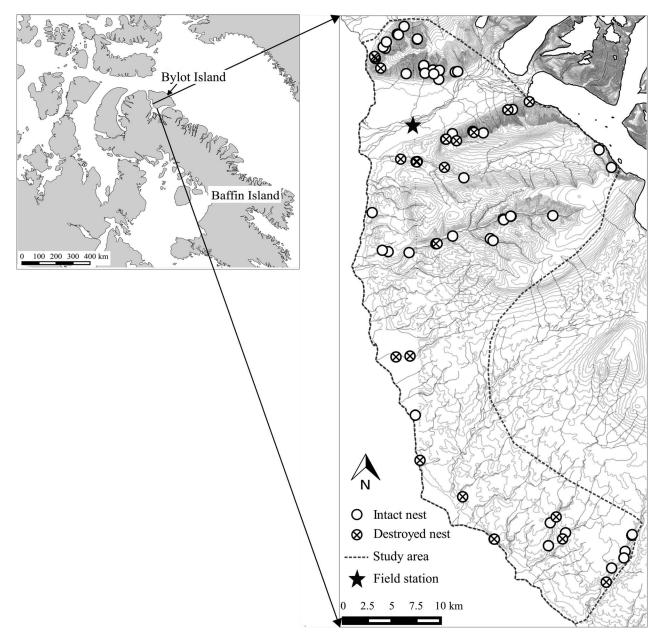


FIGURE 1. Location of the study site on Bylot Island, Nunavut, Canada, with detail of the study area on the right, including positions of all known nesting structures (intact and destroyed nests at the end of the study; n = 87) monitored between 2007 and 2015. Spacing between contour lines is 20 m.

associated with higher reproductive success. Previous studies have shown that rainfall (through a chilling effect on chicks) and food availability (e.g., lemming cycles) can have a strong influence on the reproductive output of Arctic raptors (e.g., Anctil et al. 2014, Therrien et al. 2014). These factors were thus considered along with nest-site physical characteristics to explain variations in reproductive success. Finally, we hypothesized that using a preexisting nest rather than a newly built one should be associated with higher reproductive success because of the potential savings in energy and time (Cavitt et al. 1999, Tobolka et al. 2013).

METHODS

Study Area and Study Species

The study area, covering \sim 500 km² of tundra, is located on the south plain of Bylot Island, Nunavut, Canada (73°N, 80°W; Figure 1). This region is characterized by rolling hills and low-elevation plateaus (100–580 m above sea

level) interspersed by streams and rivers that have created frequent outcrops of exposed bedrock. The bedrock is composed of sedimentary rock (sandstone and shale) from the Lancaster Formation of the Cretaceous and Tertiary periods (Jackson and Sangster 1987). A layer of surficial deposits often covers the bedrock on low-angle slopes. Exposed bedrock along streams, ravines, and mountain slopes provides suitable breeding sites for a cliff-nesting species like the Rough-legged Hawk. Although the species can sometimes nest on flat ground (Poole and Bromley 1988a, Pokrovsky et al. 2012), nesting at our study site is restricted to cliff edges or steep hillsides. Nests are made of a relatively large amount of branches and roots (diameter range about 60-90 cm) and are generally conspicuous (Bechard and Swem 2002). Egg laying occurs in late May and early June. Incubation lasts \geq 31 days, with nestlings hatching asynchronously in July (Bechard and Swem 2002).

Others species of raptors that nest in the study area include the Peregrine Falcon (*Falco peregrinus*) and Gyrfalcon, which are present in low abundance (6 and 1 known nesting sites, respectively), and the Snowy Owl (*Bubo scandiacus*) in lowlands, whose abundance varies considerably depending on annual lemming density (0– 100 nests; Therrien et al. 2014, G. Gauthier personal observation). The 2 rodent species that are present, the brown lemming (*Lemmus trimucronatus*) and collared lemming (*Dicrostonyx groenlandicus*), show large cyclic fluctuations of abundance (Gauthier et al. 2013). During the summer months (June–August), the average temperature is 4.5°C and the average rainfall is 91 mm (Cadieux et al. 2008). Additional details on plant communities and general landscape can be found in Gauthier et al. (2011).

Monitoring Nest Use and Reproductive Success

From 2007 to 2015, we found Rough-legged Hawk nests by conducting systematic searches on foot in all areas considered suitable for nesting individuals (i.e. along cliffs, ravines, or large rocky outcrops) and by using a helicopter to reach distant areas. These areas were defined a priori on the basis of topography and river systems within the 500 km^2 study area (Figure 1). The same areas were searched every year, although some areas within the general study area were added over the first few years of the study. Nests were found using 8-10× binoculars and were often located following alarm calls made by breeding individuals when observers entered a nesting territory. Each nest was positioned using a global positioning system (GPS) receiver (Garmin, GPSmap 60×), and several photos of the nest and surrounding environment were taken to facilitate recognition of the exact location in subsequent years.

Every year from late June to mid-July, we searched for new nests and visited all known nests to determine whether they were active. We considered a nest active when a pair of Rough-legged Hawks showed clear signs of territorial behavior (e.g., alarms calls, attacks) or when direct evidence of breeding was found (e.g., an incubating adult at the nest, presence of eggs or chicks). Systematic searches of the same areas annually allowed us to differentiate territories and nesting structures that were preexisting or new. We defined "territory" as a confined area that contained one or more nests and where no more than one pair was known to have bred at any time (Steenhof and Newton 2007). We used the minimum distance between 2 active nests in the same year (0.57 km; see below) to determine territory size in our study area. We defined a "newly occupied territory" as an area that had been visited in previous years and where a new nesting structure was detected >0.57 km from any existing nesting structure. If a new nesting structure was found < 0.57 km from an existing structure, we considered it a new nest in a previously occupied territory. Alternatively, we could have used a more conservative value such as half of the minimum distance recorded between active nests (i.e. 0.3 km) to define territory size. Among the 36 nesting structures located <0.57 km from an active nest, 75% were within 0.3 km. We repeated the analyses described below with a 0.3 km threshold for territory size, but that didn't change the statistical outcome of any analyses; thus, we present only results based on the 0.57 km threshold. Obviously, we couldn't differentiate new nesting structures from preexisting ones in the first year of monitoring an area (2007 for much of the study area), and these nests were excluded from territory and nest occupancy analyses in those years.

We visited active nests at least twice between early July and mid-August to record the numbers of eggs and chicks. We estimated the age of nestlings by size and stage of feather development, using a photographic guide developed for Red-tailed Hawks (Buteo jamaicensis; Moritsch 1983), a species of similar size whose chicks fledge at about the same age as those of Rough-legged Hawks (Bechard and Swem 2002, Preston and Beane 2009). Repeated nest visits allowed us to determine the following components of reproductive success for active nests. First, we defined "clutch size" as the maximum number of eggs found in a nest. Second, we defined "hatching success" as the probability of hatching at least one egg. Whenever possible we recorded information on hatching date, which was often inferred from the estimated age of nestlings. Third, we defined "nesting success" as the probability of producing at least one 14-day-old chick among all active nests. Finally, we defined "brood size" as the maximum number of chicks found in a nest between the 14th and 21th days of chick rearing, excluding nests where no egg hatched. In raptors, most nestling mortality typically occurs within the first 2 wk of life (Kirkley and Gessaman

Variables	Description			
Nest site characteristics				
Accessibility	Accessible (1) or inaccessible (0) to Arctic fox			
Orientation	North–south numerical gradient (0 [N], 0.25 [NE, NW], 0.5 [E,W], 0.75 [SE, SW], 1 [S])			
Overhang	Presence (1; back wall angle $>90^{\circ}$) or absence (0; back wall angle $<90^{\circ}$) of an overhang above the nest			
Exposure	Sum of horizontal and vertical opening (°)			
Altitude	Height above sea level (m)			
Food availability				
Lemming	Lemming density (<i>n</i> ha ^{-1})			
Weather				
Rain-1	Cumulative rainfall (mm) between laying and hatching dates of individual nests			
Rain-2	Cumulative rainfall (mm) during the first 14 days after hatching of individual nests			
Rain-3	Cumulative rainfall (mm) between laying date and 14th day of the chick-rearing period of individual nests			
Intraspecific interactions				
Distance	Linear distance to the nearest active nest (km)			

TABLE 1. Description of environmental variables used to model nest-use probability and reproductive success of Rough-legged Hawks on Bylot Island, Nunavut, Canada, 2007–2015.

1990, Potapov 1997, Arroyo 2002). The numbers of chicks at 14 days and 31 days (i.e. 1–5 days before fledging in Rough-legged Hawk; Bechard and Swem 2002) were highly correlated (r = 0.89, P < 0.001, n = 10 nests), and total brood failure was never recorded after the 14th day of chick rearing in our study area.

Environmental Variables

Each nest was characterized according to 5 physical variables. These variables were selected on the basis of previous studies on cliff-nesting raptor species (White and Cade 1971, Wightman and Fuller 2005, 2006, Tapia et al. 2007) and are summarized in Table 1. We categorized each nest as accessible or inaccessible to the Arctic fox, the main nest predator on Bylot Island (Bêty et al. 2002, Gauthier et al. 2015). Presence of an overhang and nest orientation, exposure, and altitude were recorded because of their potential influence on the microclimatic conditions of the nest. We measured nest orientation with a compass. Because we were especially interested in the north-south component of nest orientation, a northsouth numerical gradient was used for the analysis (Table 1). We recorded whether overhanging rocks provided direct cover above the nest. An overhang was considered present if the nest was partially or completely obstructed by overhead rock (back wall angle with respect to a horizontal plane $>90^\circ$). We obtained the exposure of the nest with a compass by adding the horizontal angle of exposure (i.e. degree of opening of the nest at an angle perpendicular to main slope, from left to right) and vertical angle of exposure (i.e. angle formed by a horizontal plane at the level of the nest and the back wall above the nest). We measured the elevation above sea level using an altimeter (ADC Summit, Brunton, Louisville, Colorado, USA).

To characterize food availability, lemming density was estimated annually via capture–mark–recapture methods using live-trapping data from 2 grids (11 ha each) located near the Bylot Island field station (Figure 1; for details, see Fauteux et al. 2015). In our analyses, we used lemming density estimated in July (average of the 2 grids, both species combined) for each year. Daily rainfall (mm) was measured with a manual rain gauge at the field station. From these data, we extracted the cumulative daily rainfall for each individual reproductive event during 3 periods corresponding, respectively, to the incubation period, the brood-rearing period, and the whole nesting period (Table 1). When the hatching date was unknown for a nest, we used the mean annual hatching date to estimate cumulative rainfall for that nest.

To account for intraspecific interactions (i.e. territoriality), we used the linear distance to the nearest Rough-legged Hawk active nest measured using the package "sp" in R (Bivand et al. 2013). Interspecific interactions can also influence nest use and reproductive output in raptors (Hakkarainen and Korpimäki 1996, Sergio et al. 2004). Peregrine Falcons were present at low density $(0-6 \text{ active nests yr}^{-1}; 24 \text{ nests over 9 yr})$ and used the same habitat as the study species. We ran a preliminary analysis using the linear distance to the nearest Peregrine Falcon nest for the 3 yr with the most active Peregrine Falcon nests (4, 6, and 4 nests annually), but this variable did not affect nest use or any reproductive output variable. Therefore, this should not be considered a confounding factor in our study. Four Rough-legged Hawk nesting structures were nonetheless occupied once by Peregrine Falcons; these were considered unavailable to Rough-legged Hawks in those years and were excluded from the nest-use analysis.

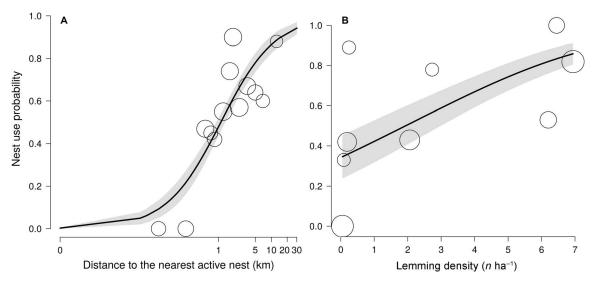


FIGURE 2. Probability that a nesting structure was used by a Rough-legged Hawk breeding pair on Bylot Island, Nunavut, Canada, 2007–2015, in relation to (**A**) the distance to the nearest active nest and (**B**) lemming density. The gray band represents \pm 95% CI of the regression. To illustrate observed values, each circle represents the proportion of used nest, and circle size is proportional to the number of observations: (A) *n* = 202, (B) *n* = 185. The mean response for lemming density is based on the most parsimonious models (Table 2 and Appendix Table 4) after controlling for other model effects.

Statistical Analyses

We used generalized linear mixed-effects models (GLMM) with a binomial distribution to model nest-use probability, hatching success, and nesting success, and with a Poisson distribution to model brood size. We built a set of candidate models describing multiple hypotheses to investigate the effect of environmental variables on nest use, hatching success, nesting success, and brood size. Collinearity among independent variables was checked with Pearson correlations, and we avoided including highly correlated variables $(r \ge 0.7)$ simultaneously in models (i.e. these variables were tested in alternatives models). Distance was log transformed to improve the distribution of the residuals, and all continuous variables were centered $(x - \bar{x})$ to simplify calculations. Models were ranked according to Akaike's Information Criterion corrected for small sample size (AIC_c) . When no single model had a strong support (i.e. Akaike weights <0.90), model-averaged estimates and 95% confidence intervals (CIs) were computed with multimodel inference on the most parsimonious models (i.e. $\Delta AIC_c <$ 4) (Burnham and Anderson 2002). Because the same nests were visited repeatedly over the years, nest ID was added as a random effect on the intercept in all models. We also used GLMM to model reproductive-success parameters according to nest and territory reuse (newly occupied territory [the reference category], new nest in a previously occupied territory, and preexisting nest in a previously occupied territory) and included nest ID and year as random effects. In this case, clutch size was modeled with a zero-truncated Poisson and hatching date with a Gaussian distribution. Relationships were considered statistically significant when

the 95% CIs of the slope excluded zero. To assess the amount of variation explained by our models, we report the marginal R^2 (for fixed effects) calculated with the method proposed by Nakagawa and Schielzeth (2013) for mixed-effects models.

All analyses were performed in R Statistical Environment (R Development Core Team 2014). The packages "lme4" (for binomial, Poisson, and Gaussian distributions) and "glmmADMB" (for zero-truncated Poisson distribution) were used to estimate the parameters of GLMMs (Skaug et al. 2013, Bates et al. 2015). The package "AICcmodavg" was used for model selection and multimodel inference (Mazerolle 2015). Results are reported as means \pm SE.

RESULTS

Nest-use Probability

The number of known nesting structures available at the beginning of each breeding season ranged from 11 (in 2007) to 65 (in 2015), and the number of active nests ranged from zero (in 2013) to 31 (in 2014). Over 9 yr (2007–2015), we monitored a total of 109 active Roughlegged Hawk nests, and 132 known nesting structures remained unused. The distance between an unused nest and the nearest active nest in the same year ranged from 0.001 to 14.29 km (mean = 1.70 ± 0.24 km). Nest spacing among breeding pairs ranged from 0.57 to 30.41 km (mean = 3.31 ± 0.43 km). The probability that a nesting structure was used by a breeding pair was strongly and positively related to the distance to the nearest active nest ($\beta = 1.63$, 95% CI: 0.96–2.73, n = 202; Figure 2A), indicating that the

TABLE 2. Model-averaged parameter estimates (with 95% confidence intervals) from the most parsimonious models ($\Delta AIC_c < 4$) explaining Rough-legged Hawk nest use and reproductive success on Bylot Island, Nunavut, Canada, 2007–2015. Estimates considered statistically significant are in bold. See Table 1 for a description of each variable.

Variables	Nest use	Hatching success	Nesting success	Brood size
Accessibility	-0.79 (-1.26, 0.78)	-2.36 (-4.78, 0.07)	-5.10 (-10.03, -0.17)	-0.15 (-0.48, 0.18)
Orientation	-1.18 (-2.85, 0.49)	-2.76 (-5.35, -0.17)	−3.68 (−6.85, −0.52)	-0.23 (-0.77, 0.30)
Overhang	2.05 (0.68, 3.41)	_	-1.34 (-4.03, 1.34)	0.12 (-0.22, 0.47)
Exposure	_	-	0.02 (-0.03, 0.07)	NA
Altitude	_	-	0.00 (-0.01, 0.01)	NA
Lemming	0.43 (0.26, 0.60)	0.26 (0.02, 0.50)	0.28 (-0.05, 0.60)	0.03 (-0.04, 0.11)
Rain-1	NA	-0.03 (-0.08, 0.01)	NA	NA
Rain-2	NA	NA	NA	-0.01 (-0.03, 0.02)
Rain-3	NA	NA	-0.06 (-0.11, 0.00)	NA
Distance	2.01 (1.14, 2.87)	NA	NA	NA

presence of an active nest limited the use of neighboring nesting structures, likely as a result of territorial behavior. Hence, nesting structures located <0.57 km from an active nest were excluded from subsequent analyses investigating the effect of nest-site physical characteristics on nest-use probability. The top-ranked model explaining nest-use probability included distance to the nearest breeding pair, lemming density, presence of an overhang, and nest orientation and explained 54% of the variation (Table 2 and Appendix Table 4). The probability that a nest was used increased with lemming density (Figure 2B) and was also higher for nests protected by an overhang (0.81 \pm 0.10) compared to those unprotected by an overhang (0.37 \pm 0.07). Nest-use probability also tended to decrease for nests oriented toward the north.

Reproductive Success

Average clutch size was 4.4 ± 0.1 eggs (n = 69 clutches), and brood size at 14 days was 4.0 ± 0.2 (n = 38 broods) in nests where ≥ 1 chick hatched (overall hatching success was 78%; n = 77 nests). Hatching dates ranged from June 28 to July 21 (median = July 8; n = 43 clutches).

Lemming density, accessibility to foxes, nest orientation, and rainfall were included in the most parsimonious model explaining either hatching or nesting success (Table 2 and Appendix Tables 5 and 6). The best model explained 42% and 77% of the variation in hatching and nesting success, respectively. Hatching success was positively related to lemming density (Figure 3), and there was a similar trend for nesting success. Nesting success was lower in nests oriented toward the north and in years with high rainfall (Figure 4), and was higher in nests inaccessible to Arctic foxes (0.99 \pm 0.03) than in those accessible (0.51 \pm 0.20). In 2014, the year with the largest number of active nests (n= 31) and the most intensive monitoring, all recorded breeding failure (n = 4) occurred in nests accessible to foxes, and signs of predation (fox scat and urine smell) were detected in 3 cases. Finally, none of the environmental variables explained variability in brood size at 14 days in nests that hatched successfully (Table 2 and Appendix Table 7).

Patterns of Nest and Territory Reuse

The 87 nesting structures that we found were distributed within a total of 53 territories. There were, on average, 1.6 nesting structures per territory (range: 1-4), with 31 territories (58%) comprising only 1 structure. Among the total number of nesting structures monitored, 21 (24%) were reused, 49 (56%) were used only

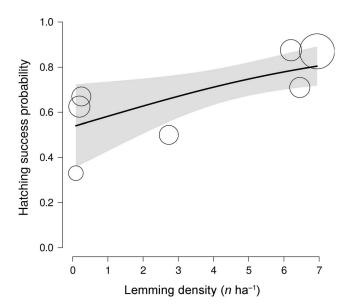


FIGURE 3. Probability of hatching success in Rough-legged Hawks on Bylot Island, Nunavut, Canada, 2007–2015, based on the most parsimonious models (Table 2 and Appendix Table 5) in relation to lemming density. The gray band represents the \pm 95% CI of the regression. Circles illustrate observed data, and circle size is proportional to the number of observations (n = 68). The mean response after controlling for other model effects is shown.

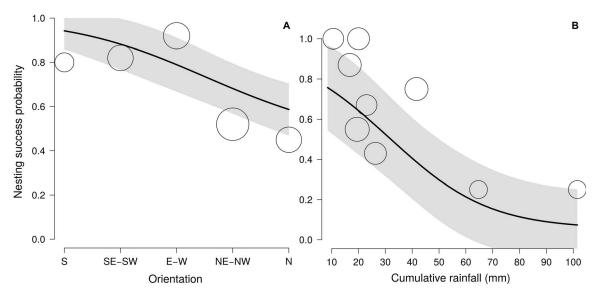


FIGURE 4. Probability of nesting success in Rough-legged Hawks on Bylot Island, Nunavut, Canada, 2007–2015, based on the most parsimonious models (Table 2 and Appendix Table 6) in relation to (**A**) nest orientation and (**B**) cumulative rainfall. The gray band represents \pm 95% CI of the regression. Circles illustrate observed data, and circle size is proportional to the number of observations (*n* = 59). The mean response after controlling for other model effects is shown.

once, and 17 (20%) were never used (i.e. nests that were mostly built before the study period but were never used). For nesting structures with a known history, 63% of the breeding attempts (n = 83) took place in preexisting structures and 80% in previously occupied territories. Finally, among the 66 breeding attempts monitored in previously occupied territories, nest reuse was more frequent than nest building (79% vs. 21%, respectively).

Hawks that bred in previously occupied territories had similar clutch size (new nest: $\beta = -0.02$, 95% CI: -0.41 to 0.36; preexisting nest: $\beta = 0.02$, 95% CI: -0.29 to 0.33), brood size (new nest: $\beta = 0.15$, 95% CI: -0.46 to 0.79; preexisting nest: $\beta = 0.38$, 95% CI: -0.13 to 0.96), and hatching dates (new nest: $\beta = -0.27$, 95% CI: -5.76 to 5.23; preexisting nest; $\beta = -2.60$, 95% CI: -7.36 to 2.17) compared to those that bred in newly occupied territories (Table 3). Hatching success and nesting success were both higher in previously occupied territories (all new nests were successful; preexisting nest: $\beta = 1.61$, 95% CI: 0.05-

3.82 and β = 2.09, 95% CI: 0.33–4.24, respectively) than in newly occupied territories (Table 3).

DISCUSSION

Our results highlight the importance of several environmental factors affecting nest-use probability and reproductive output in the study species, as summarized in Figure 5. Lemming density had a strong overarching effect on Rough-legged Hawk breeding output. Accessibility to foxes, presence of an overhang, orientation of the nest, and summer rainfall also affected breeding individuals to some extent. Distance to the nearest breeding conspecific was another important factor influencing nest-use probability in our study area, which was expected because the Roughlegged Hawk is a territorial species, and a given breeding pair can have more than one nesting structure within their territory (Mindell 1983, Bechard and Swem 2002). Food availability (Korpimäki 1992, Terraube et al. 2012, Therrien et al. 2014), intraspecific nest spacing (Krüger 2004,

TABLE 3. Summary of the reproductive output of Rough-legged Hawks on Bylot Island, Nunavut, Canada, 2007–2015, according to nest and territory reuse patterns. Hatching dates are in day of the year (1 = January 1).

	Clutch size ^a	Hatching success ^b	Nesting success ^b	Brood size ^a	Hatching date ^a
New nest in a newly occupied territory New nest in a previously occupied territory Preexisting nest	4.5 ± 0.3 (15) 4.4 ± 0.3 (11) 4.6 ± 0.2 (28)	0.54 (13) 1.00 (8) 0.74 (31)	0.36 (11) 1.00 (7) 0.68 (28)	3.2 ± 1.0 (5) 3.7 ± 0.5 (7) 4.4 ± 0.3 (18)	193 ± 3 (6) 190 ± 1 (8) 188 ± 1 (20)
^a Mean \pm SE (<i>n</i>). ^b Proportion of successful nests (<i>n</i>).					

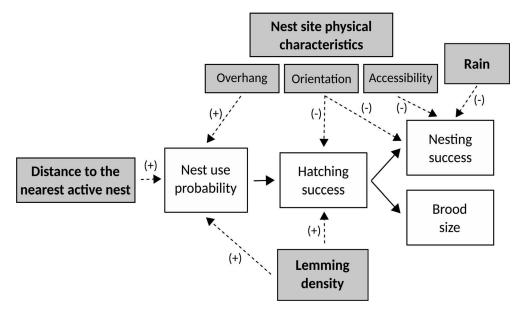


FIGURE 5. Environmental variables (gray boxes) affecting different components of Rough-legged Hawk reproduction (white boxes) on Bylot Island, Nunavut, Canada, 2007–2015. Arrows show links with various breeding parameters. Dashed arrows represent significant relationships along with their sign (+ or –) in parentheses.

Brambilla et al. 2006), weather (Bionda and Brambilla 2012, Lehikoinen et al. 2013, Anctil et al. 2014), and nestsite physical characteristics (Negro and Hiraldo 1993, Siverio et al. 2014) have previously been related to nest use and reproductive output in raptors.

In our study, Rough-legged Hawks showed a strong numerical response to the fluctuations in density of their main prey, lemmings, resulting in large variations in the number of active nests across years, as previously shown (Potapov 1997, Wiklund et al. 1998, Hellström et al. 2014, Therrien et al. 2014, Terraube et al. 2015). In the most extreme year (2013), with lemmings nearly absent, not a single Rough-legged Hawk nested in the study area. By contrast, the highest number of nests was found in the following year (2014), when lemmings bounced back. When the abundance of lemmings was low, not only did fewer Rough-legged Hawks breed, but those that did had low reproductive success, even though these were potentially the most experienced individuals (Newton and Rothery 2002, Blas et al. 2009). This shows the strong influence of lemmings in our study system. In some regions, Rough-legged Hawks can apparently breed successfully and in relatively large numbers even when small mammals are scarce, by relying on alternative prey, especially goslings, ptarmigans, and hares (Pokrovsky et al. 2014, 2015). Thus, the strong numerical response of Rough-legged Hawks on Bylot Island suggests that alternative prey are not sufficiently abundant there to support a high density of nesting Rough-legged Hawks when lemmings are scarce.

Some physical characteristics of nest sites were important predictors of nest-use probability and reproductive success. Surprisingly, only one physical variable (presence of an overhang) had a strong effect on nest use, an effect also reported in other Arctic cliff-nesting species (Poole and Bromley 1988b). The presence of an overhang is likely easy to detect visually by Rough-legged Hawks when settling for breeding and may be a simple cue to use to identify high-quality nests. Overhangs may protect nests from geomorphological hazards like rockfalls (Bechard and Swem 2002, Beardsell 2016). Overhangs may also improve nest microclimatic conditions, for instance by partially shielding the nest from strong wind or by protecting it from rainfall, which may be especially important in the cold conditions that prevail at high latitudes. Experimental studies in Arctic-breeding species have shown that nest shelters attenuate extremes in hot and cold temperatures experienced by nesting female Common Eiders (Somateria mollissima; Fast et al. 2007) and increase nesting success by protecting nestlings from exposure to heavy rain in Peregrine Falcons (Anctil et al. 2014). The strong negative effect of rainfall on nesting success in our study supports recent findings that nestling mortality could be induced by heavy rain in Rough-legged Hawks (Pokrovsky et al. 2012). Rainfall is increasingly regarded as a key factor influencing breeding output in several Arctic raptors (Potapov 1997, Lehikoinen et al. 2013, Anctil et al. 2014).

Nests oriented toward the north tended to be used less often, and these nests had a lower reproductive success than those oriented toward other directions, a pattern also reported in other cliff-nesting raptors (Poole and Bromley 1988a, Donázar et al. 1989, Ontiveros and Pleguezuelos 2003). A northern exposure may worsen the thermal environment of chicks in at least 2 ways. First, by decreasing exposure to the sun, it can greatly reduce the operational temperature perceived by the chicks and significantly increase their thermoregulatory costs under cold Arctic temperatures, as shown in precocial birds (Fortin et al. 2000). Second, a north-facing slope can be more exposed to cold northerly winds or storms (White and Cade 1971). Our results confirm that abiotic factors can be important determinants of breeding output in Arctic-breeding raptors. However, in years of good weather, the effects of nest-site physical characteristics, especially those affecting the microclimatic conditions of the nest, could be marginal.

The use of steep slopes by nesting raptors is likely a strategy to reduce nest predation by mammalian predators (Newton 1979). Nests accessible to mammals were less successful than inaccessible ones in Osprevs (Pandion haliaetus; Ames and Mersereau 1964), Prairie Falcons (Falco mexicanus; Ogden and Hornocker 1977), Merlins (Falco columbarius; Newton et al. 1978), and Ferruginous Hawks (Buteo regalis; Roth and Marzluff 1989). In Bald Eagles (Haliaeetus leucocephalus) breeding in the Aleutians, the use of accessible nests occurred only on islands lacking Arctic foxes (Sherrod et al. 1976). Swem (1996) also showed that Rough-legged Hawk nests along the Colville River in Alaska were more likely to fail when accessible to mammalian predators, which is in accordance with our results. These observations suggest that availability of high-quality nest sites inaccessible to foxes could be a limiting factor in some Arctic areas, including on Bylot Island, especially at high lemming density when a large number of pairs breed.

The effect of nest-site physical characteristics on raptor reproductive success may be modulated by environmental conditions such as prey availability. For instance, large annual fluctuations in lemming density, the preferred prey of Arctic foxes, can result in variations in annual predation pressure by foxes on alternative prey such as groundnesting birds (Bêty et al. 2002, McKinnon et al. 2014, Gauthier et al. 2015). Hence, Rough-legged Hawk eggs or chicks in nests accessible to foxes could be exposed to higher predation risk when the abundance of lemmings is low. Therefore, the effect of lemming density on Roughlegged Hawk breeding success may partly result from topdown processes (intraguild predation) and not only through bottom-up effects (i.e. reduced food availability to breeding Rough-legged Hawks), as shown for Glaucous Gulls (Larus hyperboreus) on Bylot Island (Gauthier et al. 2015).

Repeated use of preexisting nesting structures suggests that such structures can be an important cue for territorial settlement and an important resource for raptors (Jiménez-Franco et al. 2014b). This result also suggests strong site fidelity of individuals, as previously reported in other raptors (Forero et al. 1999, Catlin et al. 2005, Jiménez-Franco et al. 2013), although this hypothesis could not be confirmed in our study because of the absence of marked birds. However, unlike other cliff-nesting raptors such as the Golden Eagle, whose nesting territories can include an average of 7 nests (Kochert and Steenhof 2012), Rough-legged Hawk territories had, on average, <2 nests, a majority of which contained a single nest. Factors contributing to this relatively low number of nests per territory may include a reduced life span of Rough-legged Hawks compared to other raptor species, the low availability of sites suitable for nest building, or shorter nest persistence, perhaps due to meteorological or geomorphological perturbations increasing slope instability in the Arctic (Beardsell 2016).

Birds that occupied a new territory necessarily had to build a new nest, a significant investment of time and energy, especially in the Arctic tundra, where nesting material is scarce because of the rarity of erect shrubs. Birds that built a new nest in a previously occupied territory also had to incur these costs. By contrast, reusing a preexisting nesting structure could result in significant time or energy saving that could be reallocated to reproduction, thereby allowing a larger clutch size (Vergara et al. 2010) or earlier breeding (Cavitt et al. 1999). However, we found no evidence of such short-term benefits, given that Rough-legged Hawks that built new nests had similar hatching date and clutch size compared to birds that used preexisting nesting structures. Nonetheless, it's possible that birds that don't incur the cost of building a new nest gain other benefits, such as improved body condition during chick rearing. Hatching and nesting success were, however, reduced in nests built in newly occupied territories, compared to nests built or located in previously occupied territories. This may result from an age effect if a high proportion of young and inexperienced birds, which typically have a low success rate (Nielsen and Drachmann 2003, Blas et al. 2009), occupy these new territories, or from intrinsic differences in territory quality (Korpimäki 1988a, 1988b, Newton 1989, Penteriani et al. 2003). We cannot exclude the possibility that some of the nests that were considered new may have been missed during searches of the same area in previous years, though we believe that this is unlikely, considering the strong territorial behavior of Rough-legged Hawks (Bechard and Swem 2002). However, if this occurred, it means that some nests considered new were actually preexisting, which would render our comparison between new and preexisting nests conservative.

Our results indicate that biotic factors (food availability, distance to breeding conspecifics) and abiotic factors

(rainfall, nest-site physical characteristics) influence nestuse probability and reproductive success of Rough-legged Hawks in the Canadian Arctic, and that physical characteristics offering protection from weather and predators provide the highest-quality nesting sites for this cliffnesting raptor.

ACKNOWLEDGMENTS

We are grateful to the many people who helped us with fieldwork, especially J.-F. Guay, V. Lamarre, G. Ouellet-Cauchon, A. Robillard, Y. Seyer, and M. Sirois. We are grateful to M. J. Mazerolle and D. Fauteux for their assistance with the statistical analyses, and to D. Fortier for comments on the manuscript.

Funding statement: The research relied on the logistic support of the Polar Continental Shelf Program (Natural Resources Canada) and the assistance of Sirmilik National Park. The research was funded by the Frontiers to Discovery program of the Natural Sciences and Engineering Research Council of Canada (NSERC), the Northern Student Training Program of Indian and Northern Affairs Canada, the Canadian Network of Centres of Excellence ArcticNet, and EnviroNorth (NSERC training program in Northern environmental sciences). None of our funders had any influence on the content of the submitted or published manuscript and none of our funders require approval of the final manuscript to be published.

Ethics statement: All protocols were approved by the animal care committee of Université Laval in accordance with the guidelines of the Canadian Council on Animal Care in Research.

Author contributions: A.B., G.G., J.F.T., and J.B. conceived the study and collected the data. A.B. analyzed the data. A.B. wrote the paper with the assistance of G.G., J.F.T., and J.B.

LITERATURE CITED

- Ames, P. L., and G. S. Mersereau (1964). Some factors in the decline of the Osprey in Connecticut. The Auk 81:173–185.
- Anctil, A., A. Franke, and J. Bêty (2014). Heavy rainfall increases nestling mortality of an Arctic top predator: Experimental evidence and long-term trend in Peregrine Falcons. Oecologia 174:1033–1043.
- Anderson, H. B., J. Madsen, E. Fuglei, G. H. Jensen, S. J. Woodin, and R. van der Wal (2015). The dilemma of where to nest: Influence of spring snow cover, food proximity and predator abundance on reproductive success of an Arctic-breeding migratory herbivore is dependent on nesting habitat choice. Polar Biology 38:153–162.
- Arroyo, B. (2002). Sex-biased nestling mortality in the Montagu's Harrier Circus pygargus. Journal of Avian Biology 33:455–460.
- Bates, D., M. Maechler, B. Bolker, and S. Walker (2015). Ime4: Linear mixed-effects models using Eigen and S4. R package 1.1-11. http://CRAN.R-project.org/package=Ime4
- Beardsell, A. (2016). Écologie de la nidification de la buse pattue dans le Haut-Arctique et vulnérabilité des nids aux risques

géomorphologiques. M.Sc. thesis, Département de biologie, Université Laval, Québec, Québec, Canada.

- Bechard, M. J., and T. R. Swem (2002). Rough-legged Hawk (*Buteo lagopus*). In Birds of North America Online (A. Poole, Editor). Cornell Lab of Ornithology, Ithaca, NY, USA. http:// bna.birds.cornell.edu/bna/species/641
- Bêty, J., G. Gauthier, E. Korpimäki, and J.-F. Giroux (2002). Shared predators and indirect trophic interactions: Lemming cycles and Arctic-nesting geese. Journal of Animal Ecology 71:88– 98.
- Bionda, R., and M. Brambilla (2012). Rainfall and landscape features affect productivity in an alpine population of Eagle Owl *Bubo bubo*. Journal of Ornithology 153:167–171.
- Bivand, R. S., E. Pebesma, and V. Gómez-Rubio. (2013). Applied Spatial Data Analysis with R, second edition. Springer, New York, NY, USA.
- Blas, J., F. Sergio, and F. Hiraldo (2009). Age-related improvement in reproductive performance in a long-lived raptor: A cross-sectional and longitudinal study. Ecography 32:647– 657.
- Brambilla, M., D. Rubolini, and F. Guidali (2006). Factors affecting breeding habitat selection in a cliff-nesting peregrine *Falco peregrinus* population. Journal of Ornithology 147:428–435.
- Bruggeman, J. E., T. Swem, D. E. Andersen, P. L. Kennedy, and D. Nigro (2016). Multi-season occupancy models identify biotic and abiotic factors influencing a recovering Arctic Peregrine Falcon *Falco peregrinus tundrius* population. Ibis 158:61–74.
- Burnham, K. K., W. A. Burnham, and I. Newton (2009). Gyrfalcon Falco rusticolus post-glacial colonization and extreme longterm use of nest-sites in Greenland. Ibis 151:514–522.
- Burnham, K. P., and D. R. Anderson (2002). Model Selection and Multimodel Inference: A Practical Information-Theoretic Approach, second edition. Springer, New York, NY, USA.
- Cadieux, M.-C., G. Gauthier, C. Gagnon, E. Lévesque, J. Bêty, and D. Berteaux (2008). Monitoring the environmental and ecological impacts of climate change on Bylot Island, Sirmilik National Park: 2004–2008 final report. Centre d'études nordiques, Université Laval, Québec, Québec, Canada.
- Catlin, D. H., D. K. Rosenberg, and K. L. Haley (2005). The effects of nesting success and mate fidelity on breeding dispersal in Burrowing Owls. Canadian Journal of Zoology 83:1574–1580.
- Cavitt, J. F., A. T. Pearse, and T. A. Miller (1999). Brown Thrasher nest reuse: A time saving resource, protection from searchstrategy predators, or cues for nest-site selection? The Condor 101:859–862.
- Collias, N. E., and E. C. Collias (1985). Nest Building and Bird Behavior. Princeton University Press, Princeton, NJ, USA.
- Donázar, J., O. Ceballos, and C. Fernández (1989). Factors influencing the distribution and abundance of seven cliffnesting raptors: A multivariate study. In Raptors in the Modern World (B.-U. Meyburg and R. D. Chancellor, Editors). World Working Group on Birds of Prey and Owls, Berlin, Germany. pp. 545–549.
- Donázar, J. A., F. Hiraldo, and J. Bustamante (1993). Factors influencing nest site selection, breeding density and breeding success in the Bearded Vulture (*Gypaetus barbatus*). Journal of Applied Ecology 30:504–514.
- Fast, P. L. F., H. G. Gilchrist, and R. G. Clark (2007). Experimental evaluation of nest shelter effects on weight loss in incubating Common Eiders *Somateria mollissima*. Journal of Avian Biology 38:205–213.

- Fauteux, D., G. Gauthier, and D. Berteaux (2015). Seasonal demography of a cyclic lemming population in the Canadian Arctic. Journal of Animal Ecology 84:1412–1422.
- Forero, M. G., J. A. Donázar, J. Blas, and F. Hiraldo (1999). Causes and consequences of territory change and breeding dispersal distance in the Black Kite. Ecology 80:1298–1310.
- Fortin, D., J. Larochelle, and G. Gauthier (2000). The effect of wind, radiation and body orientation on the thermal environment of Greater Snow Goose goslings. Journal of Thermal Biology 25:227–238.
- Gauthier, G., D. Berteaux, J. Bêty, A. Tarroux, J.-F. Therrien, L. McKinnon, P. Legagneux, and M.-C. Cadieux (2011). The tundra food web of Bylot Island in a changing climate and the role of exchanges between ecosystems. Ecoscience 18: 223–235.
- Gauthier, G., J. Bêty, M.-C. Cadieux, P. Legagneux, M. Doiron, C. Chevallier, S. Lai, A. Tarroux, and D. Berteaux (2013). Long-term monitoring at multiple trophic levels suggests heterogeneity in responses to climate change in the Canadian Arctic tundra. Philosophical Transactions of the Royal Society of London, Series B 368:20120482.
- Gauthier, G., P. Legagneux, M.-A. Valiquette, M.-C. Cadieux, and J.-F. Therrien (2015). Diet and reproductive success of an Arctic generalist predator: Interplay between variations in prey abundance, nest site location, and intraguild predation. The Auk: Ornithological Advances 132:735–747.
- Hakkarainen, H., and E. Korpimäki (1996). Competitive and predatory interactions among raptors: An observational and experimental study. Ecology 77:1134–1142.
- Haynes, T. B., J. A. Schmutz, M. S. Lindberg, K. G. Wright, B. D. Uher-Koch, and A. E. Rosenberger (2014). Occupancy of Yellow-billed and Pacific loons: Evidence for interspecific competition and habitat mediated co-occurrence. Journal of Avian Biology 45:296–304.
- Hellström, P., J. Nyström, and A. Angerbjörn (2014). Functional responses of the rough-legged buzzard in a multi-prey system. Oecologia 174:1241–1254.
- Hickey, J. J. (1942). Eastern population of the Duck Hawk. The Auk 59:176–204.
- Jackson, G. D., and D. F. Sangster (1987). Geology and resource potential of a proposed national park, Bylot Island and northwest Baffin Island, Northwest Territories. Geological Survey of Canada Paper 87–17.
- Jiménez-Franco, M. V., J. E. Martínez, and J. F. Calvo (2014a). Lifespan analyses of forest raptor nests: Patterns of creation, persistence and reuse. PLOS One 9:e93628. doi:10.1371/ journal.pone.0093628
- Jiménez-Franco, M. V., J. E. Martínez, and J. F. Calvo (2014b). Patterns of nest reuse in forest raptors and their effects on reproductive output. Journal of Zoology 292:64–70.
- Jiménez-Franco, M. V., J. E. Martínez, I. Pagán, and J. F. Calvo (2013). Factors determining territory fidelity in a migratory forest raptor, the Booted Eagle *Hieraaetus pennatus*. Journal of Ornithology 154:311–318.
- Kim, S.-Y., and P. Monaghan (2005). Effects of vegetation on nest microclimate and breeding performance of Lesser Blackbacked Gulls (*Larus fuscus*). Journal of Ornithology 146:176– 183.
- Kirkley, J. S., and J. A. Gessaman (1990). Ontogeny of thermoregulation in Red-tailed Hawks and Swainson's Hawks. The Wilson Bulletin 102:71–83.

- Kochert, M. N., and K. Steenhof (2012). Frequency of nest use by Golden Eagles in southwestern Idaho. Journal of Raptor Research 46:239–247.
- Korpimäki, E. (1988a). Effects of age on breeding performance of Tengmalm's Owl *Aegolius funereus* in western Finland. Ornis Scandinavica 19:21–26.
- Korpimäki, E. (1988b). Effects of territory quality on occupancy, breeding performance and breeding dispersal in Tengmalm's Owl. Journal of Animal Ecology 57:97–108.
- Korpimäki, E. (1992). Diet composition, prey choice, and breeding success of Long-eared Owls: Effects of multiannual fluctuations in food abundance. Canadian Journal of Zoology 70:2373–2381.
- Krüger, O. (2004). The importance of competition, food, habitat, weather and phenotype for the reproduction of buzzard *Buteo buteo*. Bird Study 51:125–132.
- Lehikoinen, A., A. Lindén, P. Byholm, E. Ranta, P. Saurola, J. Valkama, V. Kaitala, and H. Lindén (2013). Impact of climate change and prey abundance on nesting success of a top predator, the Goshawk. Oecologia 171:283–293.
- Mainwaring, M. C., I. R. Hartley, M. M. Lambrechts, and D. C. Deeming (2014). The design and function of birds' nests. Ecology and Evolution 4:3909–3928.
- Mallory, M. L., and M. R. Forbes (2011). Nest shelter predicts nesting success but not nesting phenology or parental behaviors in High Arctic Northern Fulmars *Fulmarus glacialis*. Journal of Ornithology 152:119–126.
- Martin, T. E. (1993). Nest predation and nest sites: New perspectives on old patterns. BioScience 43:523–532.
- Mazerolle, M. J. (2015). AlCcmodavg: Model selection and multimodel inference based on (Q)AlC(c). R package 2.0-3. http://CRAN.R-project.org/package=AlCcmodavg
- McKinnon, L., D. Berteaux, and J. Bêty (2014). Predator-mediated interactions between lemmings and shorebirds: A test of the alternative prey hypothesis. The Auk: Ornithological Advances 131:619–628.
- Mearns, R., and I. Newton (1988). Factors affecting breeding success of peregrines in south Scotland. Journal of Animal Ecology 57:903–916.
- Millsap, B. A., T. G. Grubb, R. K. Murphy, T. Swem, and J. W. Watson (2015). Conservation significance of alternative nests of Golden Eagles. Global Ecology and Conservation 3:234– 241.
- Mindell, D. P. (1983). Nesting raptors in southwestern Alaska: Status, distribution, and aspects of biology. U.S. Department of the Interior, Bureau of Land Management–Alaska State Office, Technical Report 8.
- Moritsch, M. Q. (1983). Photographic guide for aging nestling Red-tailed Hawks. U.S. Department of the Interior, Bureau of Land Management, Snake River Birds of Prey Project, Boise District, ID, USA.
- Nakagawa, S., and H. Schielzeth (2013). A general and simple method for obtaining R^2 from generalized linear mixed-effects models. Methods in Ecology and Evolution 4:133–142.
- Negro, J. J., and F. Hiraldo (1993). Nest-site selection and breeding success in the Lesser Kestrel *Falco naumanni*. Bird Study 40:115–119.
- Newton, I. (1979). Population Ecology of Raptors. Academic Press, London, UK.
- Newton, I. (Editor) (1989). Lifetime Reproduction in Birds. Academic Press, London, UK.

- Newton, I., E. R. Meek, and B. Little (1978). Breeding ecology of the Merlin in Northumberland. British Birds 71:376–398.
- Newton, I., and P. Rothery (2002). Age-related trends in different aspects of the breeding performance of individual female Eurasian Sparrowhawks (*Accipiter nisus*). The Auk 119:735–748.
- Nielsen, J. T., and J. Drachmann (2003). Age-dependent reproductive performance in Northern Goshawks *Accipiter gentilis*. Ibis 145:1–8.
- Ogden, V. T., and M. G. Hornocker (1977). Nesting density and success of Prairie Falcons in southwestern Idaho. Journal of Wildlife Management 41:1–11.
- Ontiveros, D., and J. M. Pleguezuelos (2003). Physical, environmental and human factors influencing productivity in Bonelli's Eagle *Hieraaetus fasciatus* in Granada (SE Spain). Biodiversity and Conservation 12:1193–1203.
- Penteriani, V., J. Balbontín, and M. Ferrer (2003). Simultaneous effects of age and territory quality on fecundity in Bonelli's Eagle *Hieraaetus fasciatus*. Ibis 145:E77–E82.
- Pokrovsky, I., D. Ehrich, R. A. Ims, A. V. Kondratyev, H. Kruckenberg, O. Kulikova, J. Mihnevich, L. Pokrovskaya, and A. Shienok (2015). Rough-legged buzzards, Arctic foxes and red foxes in a tundra ecosystem without rodents. PLOS One 10:e0118740. doi:10.1371/journal.pone.0118740
- Pokrovsky, I., D. Ehrich, R. A. Ims, O. Kulikova, N. Lecomte, and N. G. Yoccoz (2012). Assessing the causes of breeding failure among the rough-legged buzzard (*Buteo lagopus*) during the nestling period. Polar Research 31:17294.
- Pokrovsky, I., D. Ehrich, R. A. Ims, O. Kulikova, N. Lecomte, and N. G. Yoccoz (2014). Diet, nesting density, and breeding success of rough-legged buzzards (*Buteo lagopus*) on the Nenetsky Ridge, Arctic Russia. Polar Biology 37:447–457.
- Poole, K. G., and R. G. Bromley (1988a). Interrelationships within a raptor guild in the central Canadian Arctic. Canadian Journal of Zoology 66:2275–2282.
- Poole, K. G., and R. G. Bromley (1988b). Natural history of the Gyrfalcon in the central Canadian Arctic. Arctic 41:31–38.
- Potapov, E. R. (1997). What determines the population density and reproductive success of rough-legged buzzards, *Buteo lagopus*, in the Siberian tundra? Oikos 78:362–376.
- Preston, C. R., and R. D. Beane (2009). Red-tailed Hawk (*Buteo jamaicensis*). In Birds of North America Online (A. Poole, Editor). Cornell Lab of Ornithology, Ithaca, NY, USA. http://bna.birds.cornell.edu/bna/species/052/
- R Development Core Team (2014). R: A Language and Environment for Statistical Computing. R Foundation for Statistical Computing, Vienna, Austria. http://www.r-project. org/
- Robertson, B. A. (2009). Nest-site selection in a postfire landscape: Do parents make tradeoffs between microclimate and predation risk? The Auk 126:500–510.
- Roth, S. D., Jr., and J. M. Marzluff (1989). Nest placement and productivity of Ferruginous Hawks in western Kansas. Transactions of the Kansas Academy of Science 92:132–148.
- Sergio, F., J. Blas, G. Blanco, A. Tanferna, L. López, J. A. Lemus, and F. Hiraldo (2011). Raptor nest decorations are a reliable threat against conspecifics. Science 331:327–330.
- Sergio, F., L. Marchesi, and P. Pedrini (2003). Spatial refugia and the coexistence of a diurnal raptor with its intraguild owl predator. Journal of Animal Ecology 72:232–245.

- Sergio, F., F. Rizzolli, L. Marchesi, and P. Pedrini (2004). The importance of interspecific interactions for breeding-site selection: Peregrine Falcons seek proximity to raven nests. Ecography 27:818–826.
- Sherrod, S. K., C. M. White, and F. S. L. Williamson (1976). Biology of the Bald Eagle on Amchitka Island, Alaska. Living Bird 15: 143–182.
- Siverio, M., P. López-Suárez, F. Siverio, B. Rodríguez, N. Varo-Cruz, and L. F. López-Jurado (2014). Density, nest site characteristics and breeding rates of the Osprey (*Pandion haliaetus*) in the southern limit of its range in the Western Palearctic (Boa Vista, Cape Verde Islands). African Journal of Ecology 52:50–58.
- Skaug, H., D. Fournier, A. Nielsen, A. Magnusson, and B. Bolker (2013). GlmmADMB: Generalized Linear Mixed Models Using AD Model Builder. R package 0.8.3.3. http://glmmadmb.rforge.r-project.org/
- Steenhof, K., and I. Newton (2007). Assessing nesting success and productivity. In Raptor Research and Management Techniques (D. M. Bird and K. L. Bildstein, Editors). Hancock House, Surrey, BC, Canada. pp. 181–192.
- Sundell, J., O. Huitu, H. Henttonen, A. Kaikusalo, E. Korpimäki, H. Pietiäinen, P. Saurola, and I. Hanski (2004). Large-scale spatial dynamics of vole populations in Finland revealed by the breeding success of vole-eating avian predators. Journal of Animal Ecology 73:167–178.
- Swem, T. R. (1996). Aspects of the breeding biology of Roughlegged Hawks along the Colville River, Alaska. M.S. thesis, Boise State University, Boise, ID, USA.
- Tapia, L., P. L. Kennedy, and R.W. Mannan (2007). Habitat sampling. In Raptor Research and Management Techniques (D. M. Bird and K. L. Bildstein, Editors). Hancock House, Surrey, BC, Canada. pp. 153–169.
- Terraube, J., B. E. Arroyo, A. Bragin, E. Bragin, and F. Mougeot (2012). Ecological factors influencing the breeding distribution and success of a nomadic, specialist predator. Biodiversity and Conservation 21:1835–1852.
- Terraube, J., A. Villers, L. Ruffino, L. Iso-livari, H. Henttonen, T. Oksanen, and E. Korpimäki (2015). Coping with fast climate change in northern ecosystems: Mechanisms underlying the population-level response of a specialist avian predator. Ecography 38:690–699.
- Therrien, J.-F., G. Gauthier, E. Korpimäki, and J. Bêty (2014). Predation pressure by avian predators suggests summer limitation of small-mammal populations in the Canadian Arctic. Ecology 95:56–67.
- Tobolka, M., S. Kuźniak, K. M. Zolnierowicz, T. H. Sparks, and P. Tryjanowski (2013). New is not always better: Low breeding success and different occupancy patterns in newly built nests of a long-lived species, the White Stork *Ciconia ciconia*. Bird Study 60:399–403.
- Velando, A., and J. C. Márquez (2002). Predation risk and nestsite selection in the Inca Tern. Canadian Journal of Zoology 80:1117–1123.
- Vergara, P., O. Gordo, and J. I. Aguirre (2010). Nest size, nest building behaviour and breeding success in a species with nest reuse: The White Stork *Ciconia ciconia*. Annales Zoologici Fennici 47:184–194.
- White, C. M., and T. J. Cade (1971). Cliff-nesting raptors and ravens along the Colville River in Arctic Alaska. Living Bird 10: 107–150.

- Wightman, C. S., and M. R. Fuller (2005). Spacing and physical habitat selection patterns of Peregrine Falcons in central West Greenland. The Wilson Bulletin 117:226–236.
- Wightman, C. S., and M. R. Fuller (2006). Influence of habitat heterogeneity on distribution, occupancy patterns, and

productivity of breeding Peregrine Falcons in central West Greenland. The Condor 108:270–281.

Wiklund, C. G., N. Kjellen, and E. Isakson (1998). Mechanisms determining the spatial distribution of microtine predators on the Arctic tundra. Journal of Animal Ecology 67:91–98.

APPENDIX

APPENDIX TABLE 4. Variables, number of parameters (*K*), difference in AlC_c value between the current model and the preferred model (Δ AlC_c), Akaike weight (*w_i*), log-likelihood (LL), and marginal *R*² of the candidate models explaining Rough-legged Hawk nest use (*n* = 185) on Bylot Island, Nunavut, Canada, 2007–2015. Nest ID was included as a random effect in all models. See Table 1 for a description of each variable.

Variables	Κ	$\Delta \text{AIC}_{\text{c}}$	Wi	LL	R ²
Distance, lemming, overhang, orientation	6	0.00	0.55	-84.90	0.54
Distance, lemming, accessibility, overhang, orientation	7	0.63	0.40	-84.13	0.55
Distance, lemming, accessibility, overhang, orientation, exposure, altitude	9	4.76	0.05	-84.00	0.55
Distance, lemming	4	12.41	0.00	-93.23	0.44
Lemming, overhang, orientation	5	32.31	0.00	-102.12	0.32
Lemming	3	33.09	0.00	-104.62	0.28
Lemming, accessibility, overhang, orientation	6	34.35	0.00	-102.07	0.32
Distance, overhang, orientation	5	35.70	0.00	-103.82	0.32
Lemming, accessibility, overhang, orientation, exposure, altitude	8	36.22	0.00	-100.83	0.34
Distance, accessibility, overhang, orientation, exposure, altitude	8	41.40	0.00	-103.43	0.33
Distance	3	47.87	0.00	-112.01	0.23
Overhang	3	76.51	0.00	-126.32	0.02
Null	2	77.98	0.00	-128.10	0.00

APPENDIX TABLE 5. Variables, number of parameters (*K*), difference in AlC_c value between the current model and the preferred model (Δ AlC_c), Akaike weight (*w_i*), log-likelihood (LL), and marginal *R*² of the candidate models explaining Rough-legged Hawk hatching success (*n* = 68) on Bylot Island, Nunavut, Canada, 2007–2015. Nest ID was included as a random effect in all models. See Table 1 for a description of each variable.

Variables	К	$\Delta \text{AIC}_{\text{c}}$	Wi	LL	R ²
Lemming, accessibility, orientation	5	0.00	0.37	-28.49	0.42
Lemming, accessibility, orientation, rain-1	6	1.15	0.21	-27.86	0.48
Accessibility, orientation, rain-1	5	1.43	0.18	-29.20	0.44
Accessibility, orientation	4	4.36	0.04	-31.83	0.31
Lemming, accessibility, overhang, orientation, altitude	7	4.38	0.04	-28.22	0.43
Lemming, accessibility	4	4.48	0.04	-31.90	0.35
Lemming, accessibility, overhang, orientation, exposure	7	4.75	0.03	-28.41	0.42
Accessibility, overhang, orientation	5	5.84	0.02	-31.41	0.34
Orientation	3	6.92	0.01	-34.24	0.15
Accessibility, rain-1	4	7.21	0.01	-33.26	0.34
Accessibility, overhang, orientation, altitude	6	8.01	0.01	-31.29	0.34
Overhang, orientation, rain-1	5	8.32	0.01	-32.65	0.21
Accessibility, orientation, exposure, altitude	6	8.48	0.01	-31.52	0.33
Accessibility	3	8.95	0.00	-35.26	0.21
Overhang, orientation	4	8.99	0.00	-34.15	0.15
Lemming	3	9.85	0.00	-35.71	0.11
Null	2	13.29	0.00	-38.52	0.00

APPENDIX TABLE 6. Variables, number of parameters (*K*), difference in AIC_c value between the current model and the preferred model (Δ AIC_c), Akaike weight (*w_i*), log-likelihood (LL), and marginal *R*² of the candidate models explaining Rough-legged Hawk nesting success (*n* = 59) on Bylot Island, Nunavut, Canada, 2007–2015. Nest ID was included as a random effect in all models. See Table 1 for a description of each variable.

Variables	К	$\Delta \text{AIC}_{\text{c}}$	Wi	LL	R ²
Lemming, accessibility, orientation, rain-3	6	0.00	0.44	-22.21	0.77
Lemming, accessibility, overhang, orientation, rain-3	7	1.57	0.20	-21.71	0.79
Lemming, accessibility, orientation, exposure, rain-3	7	2.02	0.16	-21.94	0.78
Lemming, accessibility, orientation	5	3.61	0.07	-25.26	0.57
Lemming, accessibility, overhang, orientation, altitude, rain-3	8	3.97	0.06	-21.57	0.80
Lemming, accessibility, orientation, exposure, altitude, rain-3	8	4.53	0.05	-21.85	0.78
Lemming, accessibility	4	6.92	0.01	-28.11	0.46
Lemming, orientation, rain-3	5	9.92	0.00	-28.42	0.41
Orientation, rain-3	4	10.26	0.00	-29.78	0.35
Lemming, overhang, orientation, rain-3	6	10.55	0.00	-27.49	0.46
Accessibility, orientation	4	11.16	0.00	-30.23	0.38
Lemming	3	14.72	0.00	-33.16	0.16
Rain-3	3	15.17	0.00	-33.39	0.16
Lemming, rain-3	4	15.36	0.00	-32.33	0.20
Null	2	20.12	0.00	-36.97	0.00

APPENDIX TABLE 7. Variables, number of parameters (*K*), difference in AlC_c value between the current model and the preferred model (Δ AlC_c), Akaike weight (*w_i*), log-likelihood (LL), and marginal *R*² of the candidate models explaining Rough-legged Hawk brood size (*n* = 38) on Bylot Island, Nunavut, Canada, 2007–2015. Nest ID was included as a random effect in all models. See Table 1 for a description of each variable.

Variables	К	ΔAIC_{c}	Wi	LL	R ²
Null	2	0.00	0.40	-72.36	0.00
Lemming	3	1.53	0.19	-71.94	0.03
Lemming, accessibility	4	3.16	0.08	-71.50	0.05
Accessibility, orientation	4	3.38	0.07	-71.61	0.04
Overhang, orientation	4	3.65	0.06	-71.75	0.03
Orientation, rain-2	4	3.70	0.06	-71.77	0.03
Lemming, rain-2	4	3.97	0.06	-71.90	0.03
Lemming, accessibility, orientation	5	4.96	0.03	-71.07	0.07
Lemming, accessibility, orientation, rain-2	5	5.74	0.02	-71.46	0.05
Lemming, orientation, rain-2	6	7.77	0.01	-71.06	0.07
Lemming, overhang, orientation, rain-2	6	7.96	0.01	-71.15	0.07
Lemming, accessibility, overhang, orientation, rain-2	7	10.71	0.00	-71.02	0.08