Journal of Animal Ecology 2017, 86, 683-693

# Hidden survival heterogeneity of three Common eider populations in response to climate fluctuations

# Loreleï Guéry<sup>\*,1,2</sup>, Sébastien Descamps<sup>3</sup>, Roger Pradel<sup>4</sup>, Sveinn Are Hanssen<sup>5</sup>, Kjell Einar Erikstad<sup>5,6</sup>, Geir W. Gabrielsen<sup>3</sup>, H. Grant Gilchrist<sup>7</sup> and Joël Bêty<sup>1,2</sup>

<sup>1</sup>Département de Biologie, Chimie et Géographie, Université du Québec à Rimouski, Rimouski, QC, Canada; <sup>2</sup>Centre d'études nordiques, Université Laval, Québec, QC, Canada; <sup>3</sup>Norwegian Polar Institute, Fram Center Tromsø, Tromsø, Norway; <sup>4</sup>CEFE UMR 5175, CNRS – Université de Montpellier – Université Paul-Valéry Montpellier – EPHE, Montpellier, France; <sup>5</sup>Norwegian Institute for Nature Research, Arctic Ecology Department, Fram Centre, Tromsø, Norway; <sup>6</sup>Department of Biology, Centre for Biodiversity Dynamics, Norwegian University of Science and Technology, Trondheim, Norway; and <sup>7</sup>National Wildlife Research Centre, Environment Canada, Ottawa, ON, Canada

# Summary

1. Understanding how individuals and populations respond to fluctuations in climatic conditions is critical to explain and anticipate changes in ecological systems. Most such studies focus on climate impacts on single populations without considering inter- and intra-population heterogeneity. However, comparing geographically dispersed populations limits the risk of faulty generalizations and helps to improve ecological and demographic models.

2. We aimed to determine whether differences in migration tactics among and within populations would induce inter- or intra-population heterogeneity in survival in relation to winter climate fluctuations. Our study species was the Common eider (*Somateria mollissima*), a marine duck with a circumpolar distribution, which is strongly affected by climatic conditions during several phases of its annual cycle.

**3.** Capture-mark-recapture data were collected in two arctic (northern Canada and Svalbard) and one subarctic (northern Norway) population over a period of 18, 15, and 29 years respectively. These three populations have different migration tactics and experience different winter climatic conditions. Using multi-event and mixture modelling, we assessed the association between adult female eider survival and winter conditions as measured by the North Atlantic Oscillation (NAO) index.

**4.** We found that winter weather conditions affected the survival of female eiders from each of these three populations. However, different mechanisms seemed to be involved. Survival of the two migrating arctic populations was impacted directly by changes in the NAO, whereas the subarctic resident population was affected by the NAO with time lags of 2–3 years. Moreover, we found evidence for intra-population heterogeneity in the survival response to the winter NAO in the Canadian eider population, where individuals migrate to distinct wintering areas.

5. Our results illustrate how individuals and populations of the same species can vary in their responses to climate variation. We suspect that the found variation in the survival response of birds to winter conditions is partly explained by differences in migration tactic. Detecting and accounting for inter- and intra-population heterogeneity will improve our predictions concerning the response of wildlife to global changes.

**Key-words:** Arctic, hidden states, life-history strategy, mixture models, multi-event, NAO, seabirds

# Introduction

Reported impacts of climate warming on free-living populations typically focused on a single population (e.g.

\*Correspondence author. E-mail: lorelei.guery@gmail.com

see review in Barbraud 2010; Oro 2014 but see Forchhammer *et al.* 2002; Harris *et al.* 2005; Jenouvrier *et al.* 2009). Populations of the same species may be characterized by various life-history strategies (e.g. Schultner *et al.* 2013) and exposed to diverse environmental conditions. As a consequence, they may respond differently to changing

© 2017 The Authors. Journal of Animal Ecology © 2017 British Ecological Society

environmental conditions, particularly among migratory species where the effects of winter conditions on vital rates and population dynamics may depend on their migration tactic (Sedinger *et al.* 2011; Alves *et al.* 2013). For instance, migration could by itself jeopardize survival and reproductive success because of high energetic or physiological costs (e.g. Wikelski *et al.* 2003) and these costs may be exacerbated by harsh winter conditions. Demographic responses to winter conditions can thus differ between populations depending on their migration tactics.

The apparent link between changes in the environment and the demographic response of a given population may also be affected by among-individual heterogeneity within the same population. For example, birds migrating through geographical locations that are characterized by different environmental conditions can induce important variation among individuals originating from the same population. These differences can have a direct effect on individual survival and/or carry-over effects on their subsequent breeding phenology (Alves et al. 2013), breeding success (Norris et al. 2004), or breeding probability (Sedinger et al. 2011). Such individual heterogeneity may strongly affect our understanding of population responses to environmental change. Indeed, in the extreme scenario where some individuals winter in an area in which environmental conditions improve while others winter in an area where conditions deteriorate, the relationship between environmental conditions and vital rates or population dynamics may be difficult to detect and interpret. Individual heterogeneity in migratory behaviour thus needs to be taken into account when considering population responses to global change.

Large-scale climate indices, such as the North Atlantic Oscillation (NAO; Hurrell et al. 2003) are often used as proxies of environmental conditions. Examining how populations respond to such indices could help in understanding the complex interactions between weather and ecological processes (Stenseth et al. 2003; Hallett et al. 2004; Straile & Stenseth 2007), particularly for migratory species that use very large geographical areas. The NAO is known to be a strong driver of climate variability in the north Atlantic Ocean and particularly so in winter (Hurrell & Deser 2009). It integrates both temporal and spatial components of several weather variables including air temperature, wind, and precipitation (Stenseth & Mysterud 2005). In birds, the NAO may influence winter distributions (Zipkin et al. 2010), breeding success (Lehikoinen, Kilpi & Öst 2006; Sandvik & Erikstad 2008), adult survival (Grosbois & Thompson 2005; Sandvik et al. 2005; Sandvik & Erikstad 2008), and population dynamics (Thompson & Grosbois 2002; Morrissette et al. 2010). However, the winter NAO can be associated with different local climatic conditions depending on the specific geographical area considered. For example, links between the NAO and local sea surface temperatures vary between the northeast and northwest North Atlantic (Sandvik, Coulson & Sæther 2008). Hence, for species characterized by strong heterogeneity in migratory behaviour, this spatial variation of the NAO effects should be taken into account when interpreting wildlife population dynamics.

In this study, we analysed the associations between the winter NAO and female adult survival among three Common eider (Somateria mollissima) populations, two arctic and one subarctic. Birds from these three populations disperse over a wide geographical range within the North Atlantic during winter, and have different post-breeding migration tactics (Mosbech et al. 2006; Hanssen et al. 2016). The links between the regional climatic fluctuations and the winter NAO differ among eider wintering areas (Table 1) and we would thus expect inter- and intra-population heterogeneity in the association between eider survival and the winter NAO. More specifically, the survival of eiders breeding in the Canadian Arctic should be negatively correlated with the positive winter NAO, as positive values are associated with greater storm activity and lower air temperatures on the wintering areas of this population (Gillett, Graf & Osborn 2003; Hurrell & Deser 2009). Most eiders breeding in Svalbard overwinter in Iceland where a positive NAO is characterized by strong winter storms (Table 1). Their adult survival should therefore also be negatively and directly associated with the winter NAO. Conversely, we predicted a positive effect of the winter NAO on the survival of eiders breeding in northern Norway, where positive winter NAO is characterized by higher air and sea surface temperatures for this resident population (Table 1). Finally, we expected intrapopulation heterogeneity in the survival response to the winter NAO fluctuations within the Canadian population whose individuals can migrate to two distinct wintering areas (Mosbech et al. 2006). Our limited dataset did not allow us to test for individual heterogeneity in response to winter conditions in Svalbard, where individuals also migrate to two different wintering areas.

# Materials and methods

#### STUDY SITES AND EIDER POPULATIONS

The Common eider (*Somateria mollissima*) is the largest sea-duck species in Europe and North America, mostly breeding in the Arctic. We worked on female eiders only, which are strongly philopatric (e.g. Sonsthagen *et al.* 2009) and start breeding at 2–3 years old (Baillie & Milne 1982). Although the exact age of individuals was unknown, all birds used in our analyses are adults as they were captured at the breeding colony during the nesting period. Data available from the Dryad Digital Repository: https://doi.org/10.5061/10.5061/dryad.n026d

# Canadian Arctic, East Bay Island

Fieldwork was conducted on a small rocky island (Mitivik Island; 0·19 km<sup>2</sup>) within the East Bay Migratory Bird Sanctuary, Southampton Island, Nunavut, Canada (64° 02′ N, 81° 47′ W;

© 2017 The Authors. Journal of Animal Ecology © 2017 British Ecological Society, Journal of Animal Ecology, 86, 683-693

	Southwest	Northern		Gulf of St-Lawrence			Ę
	Greenland	Labrador	Southern Labrador	and Newtoundland	Northern Iceland	Northern Norway	Keterences
Surface temperatures (1900–2009)	<b>Negative</b> -0.5 to -0.3 °C	Negative $-0.5$ to $-0.4$ °C	<b>Negative</b> -0.25 to -0.15 °C	Negative $-0.2$ to $-0.1$ °C	Null	Positive 0.1 to 0.2 °C	Møller, Fiedler & Berthold 2010 (Fig. 2.8)
Precipitation (1979–2013)	<b>Positive</b> 0 to 0.15 mm day <sup>-1</sup>	Negative $-0.15$ to $-0.3$ mm day <sup>-1</sup>	Negative $-0.15 \text{ to} -0.3 \text{ mm } \text{day}^{-1}$	Negative (north) 0 to $-0.15$	<b>Positive</b> $0.3 \text{ to } 0.6 \text{ mm } \text{day}^{-1}$	<b>Positive</b> 0 to $0.3 \text{ mm day}^{-1}$	Hurrell & Deser 2015 (Fig. 2)
Storm activity (1958–1998)	Positive 0 to 4 gpm	Positive 0 to 2 gpm	Positive 4 to 6 gpm	<b>Positive (south)</b> 0 to 0.3 mm day <sup>-1</sup> <b>Positive</b> 4 to 8 gpm	Positive 5 to 7 gpm	Positive 4 to 6 gpm	Hurrell & Deser 2009 (Fig. 12)

Fable 1. Changes in winter (December-March) environmental variables on Common eider wintering grounds associated with an increase of 1 unit in the winter North Atlantic Oscillation (NAO).

Eiders survival and winter NAO fluctuations 685

Fig. 1) from 1996 to 2013. An average of 545 female eiders (range from 209 to 1035) were captured and measured annually just before or after the incubation period. Each year, birds were also resighted and their leg bands read from observation blinds during the laying and incubation periods. Blinds were distributed at the periphery of the colony, which could have, in addition to the rolling topography of the island, created some detection heterogeneity among birds, as eiders breeding far from the blinds were likely less visible. About 78% of the female eiders originating from East Bay Island winter in southwest Greenland and 22% in southern Atlantic Canada along southern Labrador. Newfoundland, and south to the Gulf of Saint-Lawrence (Mosbech et al. 2006; Fig. 1). Because of different associations between the winter NAO and local conditions in these areas, individuals could experience different winter conditions. For example, an increase in the winter NAO leads to a greater increase of the storm activity in the Gulf of Saint-Lawrence than in the southwest Greenland (Table 1). Wintering areas (December-March) of 26 eider females were defined using satellite transmitters implanted in 2001, 2003, 2012, and 2013 (Fig. 1). The procedures for capturing, marking, and band reading at East Bay are described in detail by both Mosbech et al. (2006) and Descamps et al. (2010). In addition, avian cholera outbreaks of different severities have occurred regularly in the Canadian population since 2005, which strongly affected eider survival (Descamps et al. 2009, 2012). Birds infected by cholera typically die very quickly (Buttler 2009), and all eider carcasses of marked individuals were recovered each year on the island through a systematic survey at the end of the nesting season. To remove this cause of mortality from the analysis, we right-censored the 1119 recovered individuals that died during cholera outbreaks as this might obscure other mortality sources such as climate.

# Svalbard, Prins Heinrich Island

Fieldwork was carried out on Prins Heinrich Island (78° 55' N, 12° 00' E; Fig. 1) on the west coast of Svalbard from 1999 to 2013. The substrate of this small island of 0.06 km<sup>2</sup> in Kongsfjorden is rock and tundra. Here, on average, 55 females (range: 0–136) were captured annually on the nest with a noose pole. Only physical recaptures occurred at this site (no band reading at a distance). Females nesting in Svalbard breed on a flat, homogeneous island and are thus considered equally detectable. The eiders from this colony migrate to either northern Iceland (about 75%) or northern Norway (Hanssen *et al.* 2016; Fig. 1). Like the eiders from the Canadian Arctic, eiders originating from Svalbard could be exposed to different local conditions associated with the winter NAO. For example, an increase in the winter NAO leads to a greater increase in the storm activity in Iceland than in the northern Norway (Table 1).

# Northern Norway, Grindøya Island

Fieldwork was conducted from 1985 to 2013 on Grindøya near Tromsø, northern Norway (69° 49' N, 18° 15' E, Fig. 1). Grindøya is an island of 0.65 km<sup>2</sup>, where 200–500 pairs of Common eiders breed annually in habitats including beach, stunted forest or bushes. This variation in nesting habitats could induce individual heterogeneity in detection rate. An average of 106 female eiders (range: 42-235) were captured on the nest annually with a noose pole during the incubation period. Only physical recaptures occurred at this site

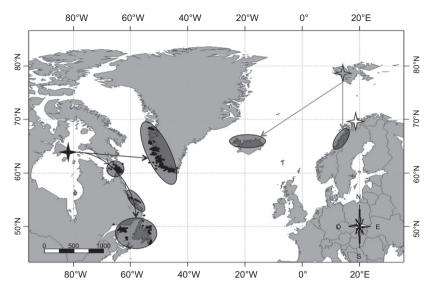


Fig. 1. Approximate winter (Dec–Mar) distribution (ellipses) of female Common eiders breeding in Canada (black star), Svalbard (grey star), and northern Norway (white star) islands. Note that winter distribution of some birds breeding in Svalbard and those breeding in northern Norway partly overlapped in winter in northern Norway. Black dots showed the winter locations of 26 females marked in Canada (East Bay) and tracked with satellite transmitters.

(no band reading at distance). Females from Grindøya are resident and spend the winter in the vicinity (within 50 km) of their breeding location in northern Norway (Bustnes & Erikstad 1993) where all birds are exposed to the same winter conditions.

# WINTER NORTH ATLANTIC OSCILLATION

Winter NAO values are based on the difference in normalized sea level pressure between Lisbon, Portugal, and Stykkisholmur/ Reykjavik, Iceland. Data from https://climatedataguide.ucar.ed u/climate-data/hurrell-north-atlantic-oscillation-nao-index-stationbased were used in the analysis. We defined the winter NAO as monthly NAO values averaged from December to March, when all the birds were on their wintering grounds. We considered winter NAO with and without time lags of 1–3 years. For each wintering area, the associations between the local climatic variables and the winter NAO are presented in Table 1.

#### MARK-RECAPTURE MODELLING PROCEDURE

#### Goodness-of-fit

The first step of survival modelling is to check the fit of our dataset to the reference model with goodness-of-fit (GOF) tests. These tests indicate whether or not heterogeneity among individuals is statistically significant. GOF tests are well developed for singlestate capture-recapture models (Lebreton *et al.* 1992; Pradel, Gimenez & Lebreton 2005) but not for multi-event ones (Pradel 2005). Thus, for each colony, we first performed a standard GOF test for the single-state Cormack-Jolly-Seber (CJS) model (Burnham *et al.* 1987), where individual heterogeneity in detection probability tends to induce both apparent transience (Pradel *et al.* 1997) and apparent trap-happiness (Pradel 1993). In case these transience (test 3.SR) and trap-happiness (test 2.CT) components of the GOF test for CJS-models were statistically significant and when individual detection heterogeneity is expected (Canadian and northern Norway populations), we derived an approximate GOF for models where individual detection heterogeneity (IDH-models, models including two mixture classes of heterogeneity in the detection, see below) was accounted for, following Péron *et al.* (2010). If this corrected test was still statistically significant (i.e. if some unexplained lack of fit remains even after accounting for individual heterogeneity), this was taken into account using an overdispersion coefficient ( $\hat{c}$ ) for the calculus of the model selection criterion (see below).  $\hat{c}$  was calculated for each colony as the ratio between the overall non-directional  $\chi^2$ -statistic (obtained by removing the squared directional test statistics  $z^2$  from their respective main components 3.SR and 2.CT of the standard GOF test) and the corresponding degrees of freedom (Péron *et al.* 2010). All the GOF test components were computed using U-CARE (Choquet *et al.* 2009).

GOF tests results are presented in Appendix S1 (Table S1, Supporting Information). The directional tests for transience (3.SR) and trap-happiness (2.CT) were both statistically significant for the Canadian and Norwegian populations, supporting our prediction that individual heterogeneity in detection may occur in those two populations. For the Canadian population, the overall corrected GOF test of the IDH-model still proved statistically significant, and we thus used a  $\hat{c}$  of 2.79. For the Svalbard population, the CJS-model fitted the capture-recapture data despite a moderate but statistically significant transience effect. Our umbrella model was thus a model including two survival groups: survival of the first transient-group corresponds to the survival from the first capture to the subsequent year, and includes all the bias because of the presence of transients. Survival of the second transient-group (i.e. survival from 1 year after the first capture onwards) is an unbiased survival estimate of residents (Pradel et al. 1997). The inclusion of a transient effect in the survival for eiders from Svalbard did not significantly improve the model fit (Table S2 in Appendix S1). This means that the chance of recapturing individuals that have only been caught once before compared with those captured several times did not markedly differ. This transient effect was thus not included in subsequent models when testing for the winter NAO effects for the Svalbard population (Table 2). For the northern Norwegian population, the corrected 3.SR and 2.CT tests as well as the overall corrected GOF test of the IDH-model proved statistically significant. To take this remaining lack of fit into account, we performed our model selection using a  $\hat{c}$  of 1.49.

#### Individual heterogeneity modelling

Individual heterogeneity in the detection rates may bias survival estimates if not accounted for (Pradel et al. 1997) because it violates the fundamental assumption of parameter homogeneity in Capture-mark-recapture (CMR) models (Lebreton et al. 1992) and can lead to flawed inferences (Burnham & Anderson 2003). A priori knowledge on the study system should be the most reliable cue when deciding which form of individual heterogeneity to incorporate in CMR models (Péron et al. 2010). We had a priori reasons to expect heterogeneity in the survival response to the winter NAO between two groups within the migratory Canadian population, as individuals can use two distinct wintering areas with different weather conditions. We thus built CMR multievent (Pradel 2005) models with a finite mixture structure (Pledger, Pollock & Norris 2003) in detection (Pradel et al. 2009; Péron et al. 2010; called individual detection heterogeneity or IDH-models) and/or in survival probabilities as required by the particular dataset (see study sites and populations description). Mixture models are known to be an efficient way to account for heterogeneity of undetermined origin and using two classes is generally considered sufficient (Pledger, Pollock & Norris 2003). When, like here, a specific form of heterogeneity is expected, there is no guarantee that the two classes correspond to the hypothesized groups. The detection of two classes by model selection should thus not be taken as evidence that these groups are indeed present. In particular, if individuals known to belong to the same hypothesized group are not classified similarly, or if, while put in the same class, the class attributes depart from what is expected, the classes most likely do not reflect the hypothesized groups. Conversely, if the class attributes fit closely the attributes expected, this is some indication that the hypothesized groups may indeed structure the population. In this study, we examined if the frequency of the classes and the response of survival to the winter NAO within each class fit the expectations for the two migration groups known to exist within the Canadian population. We thus considered two discrete classes of heterogeneity (hereafter 'hidden classes'; we also built a model with three classes, see Table S5 in Appendix S1) with no possible transitions between them, as in survival probabilities the two classes intended to reflect individually fixed migration behaviour. Indeed, individual female common eiders tracked by satellite from two of our study populations appeared to have consistent wintering areas from year to year (G. Gilchrist unpublished data for Canada and Hanssen et al. 2016 for Svalbard). Moreover, these two survival groups were expected to respond differently to the winter NAO (see Introduction).

In a preliminary analysis, we tested whether heterogeneity occurred independently in survival and detection rates (description of independent and dependent model structures in Appendix S1; Table S5) for the populations from Canada and northern Norway. This preliminary analysis showed that, in both populations, models performed better (lower QAIC) when heterogeneities in detection and survival were linked (Table S6 in Appendix S1). Our model selection was therefore based on heterogeneity with the dependent model structure (Table S6 in Appendix S1). This apparent association between heterogeneity in detection and in survival is discussed (see below). Preliminary analyses (Table S2 in Appendix S1) confirmed our assumptions of individual heterogeneity in detection for the Canadian Arctic and northern Norway populations. We thus modelled time-variation in detection rates with an additive effect between the two 'hidden classes', which means that one class was more detected than the other and the detection of both classes fluctuated over time in parallel. In Svalbard, eider detection rates varied over time and no heterogeneity was included.

#### Model selection

We investigated the effect of winter NAO on survival with and without taking survival heterogeneity among individuals into account. We considered that variations in the NAO affected the different classes of eiders either additively [i.e. the link between survival and the NAO is the same in the two classes (same slope) but one class has higher rates than the other (different intercept), noted '+' in Table 2], in interaction [i.e. survival of the two classes responds differently to the NAO (different slope and different intercept), noted '\*' in Table 2] or in the same way [i.e. both classes have the same survival with the same answer to variations in the NAO (same slope and same intercept), Table 2].

We used the Akaike's information criterion to rank our models (Burnham & Anderson 2003), adjusted for overdispersion (Quasi-Akaike's information criterion, QAIC) for the Canadian population, adjusted for small sample size (Second-Order Akaike's information criterion, AICc) for the Svalbard population and adjusted for both overdispersion and small sample size (QAICc) for the Norwegian population, in which small sample size issue (n/K < 40 with n the number of observations and K the number of estimable parameters; Burnham & Anderson 2003) were detected only in models without covariate and with time interaction. The lower the AIC, the better the trade-off between prediction bias and parsimony. If the difference in AIC values between two models is <2, the models are deemed to have equal statistical support and in the case of nested models, the simplest was preferred (Burnham & Anderson 2003).

In a second step, we performed the analyses of deviance (ANODEV, Grosbois et al. 2008) to test whether or not variations in NAO were associated with variation in eider survival in each population (Grosbois et al. 2008) and we calculated the proportion of deviance (Dev) explained by a given covariate as:  $R_{\text{Dev}}^2 = \frac{\text{Dev}(F_{\text{cst}}) - \text{Dev}(F_{\text{co}})}{\text{Dev}(F_{\text{cst}}) - \text{Dev}(F_{\text{t}})}; F_{\text{cst}}, F_{\text{t}} \text{ and } F_{\text{co}} \text{ refer, respectively, to}$ models with constant, time and covariate effects (results in Table 2). These models need to be comparable in the calculus of the  $R_{\text{Dev}}^2$ , e.g. the ANODEV test of the model  $\varphi(h^*\text{NAO}) p_{h+t}$ used the deviance of the constant model  $\phi_h \; p_{h\,+\,t}$  and the temporal model  $\phi_{h^{\ast}t} \ p_{h\,+\,t}$  whereas the ANODEV test of the model  $\phi(NAO)~p_{h+t}$  used the deviance of the constant model  $\phi.~p_{h+t}$ and the temporal model  $\varphi_t p_{h+t}$ . Thus, the  $R_{Dev}^2$  of models with and without heterogeneity are not comparable. The model including environmental covariates  $(F_{co})$  gives us the slope and the intercept of the relationship between survival and the winter NAO, so we can look at the slope to define the relation.

**Table 2.** Analysis of deviance (ANODEV) results of the effect of winter North Atlantic Oscillation (NAO) without or with time lag of one (NAO1), two (NAO2) or three (NAO3) years on the female adult survival ( $\varphi$ ) of Common eider breeding in Canada (East Bay 1996 –2013), Svalbard (Prins Heinrich 1999–2013) or northern Norway (Grindøya 1985–2013). Because of a lack of data for Prins Heinrich (see above), two groups of heterogeneity were considered only for Grindøya and East Bay, additively (e.g. h+NAO) or in interaction (e.g. h\*NAO) with the covariate. 'np' is the number of parameters

Model	np	Deviance	Criterion	$\Delta$ Criterion	$F_{j - 1, n - j}$	Р	$R_{\rm Dev}^2$	Weight
Canada			QAIC <sub>c</sub>	ΔQAIC <sub>c</sub>				
(East Bay) $\hat{c} = 2.79$								
$\varphi(h*NAO) p_{h+t}$	23	21 372.49	7704.85	0.00	4.66	0.009	0.32	0.903
$\varphi(h+NAO) p_{h+1}$	22	21 390.69	7709.36	4.51	3.25	0.067	0.30	0.095
$\varphi(h*NAO1) p_{h+t}$	23	21 407.93	7717.55	12.70	2.47	0.081	0.20	0.002
$\varphi(NAO) p_{h+t}$	21	21 426-26	7720·10	15.25	<b>6</b> ·77	0.020	0.31	0.000
$\varphi(h+NAO1) p_{h+t}$	22	21 444.44	7728.62	23.77	0.72	0.502	0.09	0.000
$\varphi(h+NAO3) p_{h+t}$	22	21 463.82	7735.57	30.72	0.08	0.925	0.01	0.000
$\varphi(h*NAO2) p_{h+1}$	23	21 459.83	7736.15	31.30	0.23	0.876	0.02	0.000
$\varphi(h+NAO2) p_{h+t}$	22	21 465.57	7736.20	31.35	0.03	0.975	0.00	0.000
$\varphi(h*NAO3)p_{h+1}$	23	21 461.59	7736.78	31.93	0.17	0.918	0.02	0.000
$\varphi(NAO1)p_{h+t}$	21	21 478.13	7738.69	33.84	1.53	0.235	0.09	0.000
$\varphi(NAO3) p_{h+t}$	21	21 498.19	7745.88	41.02	0.12	0.732	0.01	0.000
$\varphi(\text{NAO2}) p_{h+t}$	21	21 499.51	7746.35	41.50	0.04	0.850	0.00	0.000
Svalbard			AICc	ΔAICc				
(Prins Heinrich) $\hat{c} = 1.00$								
φ(NAO) p <sub>t</sub>	16	1704.12	1736.79	0.00	4.55	0.054	0.27	0.627
φ(NAO2) p <sub>t</sub>	16	1706.58	1739.24	2.46	2.21	0.163	0.16	0.184
φ(NAO3) p <sub>t</sub>	16	1707.43	1740.10	3.31	1.54	0.238	0.11	0.120
φ(NAO1) p <sub>t</sub>	16	1708.53	1741.19	4.41	0.78	0.395	0.06	0.069
Northern Norway			QAICc	ΔQAICc				
(Grindøya) $\hat{c} = 1.49$								
$\varphi(NAO2) p_{h+t}$	32	8419.57	5719.96	0.00	12.13	0.002	0.32	0.624
$\varphi(h + NAO2) p_{h+t}$	33	8419.34	5721.86	1.89	5.96	0.007	0.31	0.242
$\varphi(h*NAO2) p_{h+t}$	34	8418-45	5723.31	3.34	6.70	0.001	0.28	0.117
$\varphi$ (NAO3) $p_{h+t}$	32	8432·14	5728-41	8.44	7.29	0.012	0.22	0.009
$\varphi(h*NAO3) p_{h+t}$	34	8428.55	5730·09	10.12	4.59	0.006	0.21	0.004
$\varphi(h + NAO3) p_{h+t}$	33	8432.08	5730.41	10.45	3.53	0.044	0.21	0.003
$\phi(NAO1) p_{h+t}$	32	8446.39	5737.98	18.02	3.09	0.090	0.11	0.000
$\phi(h*NAO1) p_{h+t}$	34	8444.76	5739.68	19.71	1.88	0.240	0.10	0.000
$\phi(h+NAO1) p_{h+t}$	33	8445.88	5740.98	21.01	1.51	0.145	0.10	0.000
$\phi(NAO) p_{h+t}$	32	8459.51	5746.79	26.83	0.07	0.789	0.00	0.000
$\phi(h+NAO) p_{h+t}$	33	8458.70	5748.30	28.33	0.03	0.973	0.00	0.000
$\varphi(h*NAO) p_{h+t}$	34	8458.70	5750.33	30.37	0.03	0.992	0.00	0.000

Significant ANODEV results are in bold, *n* is the number of survival estimates obtained from model  $F_t$  (fixed-effect model with a time effect, see formula above), *j* the number of parameters required to describe the relationship between survival and the focal climatic covariate (equal to two in simple cases: a slope and an intercept),  $F_{j-1, n-j}$  the ANODEV test statistic following a Fisher-Snedecor distribution with j - 1 and n - j degrees of freedom, *P* the *P*-value of the ANODEV test and  $R^2_{Dev}$  the proportion of the survival variation explained by the covariate [see Grosbois *et al.* (2008) for details on these tests].

#### Post-hoc validation

To test our hypothesis that survival heterogeneity was related to different wintering grounds for the Canadian population, we considered the 26 females tracked by satellite and compared their wintering area with the survival class they belong to. Indeed, for each mixture model, E-Surge program computes the probability that each female (or, more exactly, each capture history) belongs to one class or the other. We can thus obtain *a posteriori* their allocation to the two 'hidden' classes ('history state dependent probability' in Choquet & Nogue 2011). We then used this post-hoc allocation probability to determine whether or not females with similar migration tactics would be merged together in the same class. We arbitrarily defined a threshold probability of 80%, at which we considered a female reliably assigned to one or the other class. Although implanting eider females with transmitters could potentially impact their survival (Fast *et al.* 2011), preliminary analysis

showed that incorporating females tracked by satellite did not affect our results for the Canadian population.

We analysed 3890, 515, and 1312 individual encounter histories of female Common eiders respectively from the Canadian Arctic (East Bay), Svalbard (Prins Heinrich), and northern Norway (Grindøya). Models were implemented in program E-SURGE (Choquet, Rouan & Pradel 2009). The implementation in practice of the CMR mixture models in program E-SURGE is given in Appendix S2.

# Results

# HETEROGENEITY BETWEEN POPULATIONS IN THEIR RESPONSE TO THE WINTER NAO

In the Canadian Arctic population, adult eider survival was negatively related, with no time lag, to a positive winter NAO  $[R_{Dev}^2 = 0.31;$  slope on a logit scale =  $-0.47 \pm 0.10SE;$  model  $\varphi(NAO)$   $p_{h+t};$  Table 2; Fig. 2a], which is associated with colder temperatures and higher storm activity in their wintering areas (Table 1). Positive winter NAO with a 1- to 3-year time lag did not influence adult female survival [models  $\varphi(NAO1$  to NAO3)  $p_{h+t};$  Table 2].

In Svalbard, the survival of eiders from Svalbard tended to be negatively associated with a positive winter NAO (higher precipitation and storm activity in their winter location) with no time lag  $[R_{\text{Dev}}^2 = 0.28;$  slope on a logit scale =  $-0.76 \pm 0.40$  SE; model  $\varphi(\text{NAO})\text{p}_t$ ; Table 2; Fig. 2b]. As in Canada, no effect of the winter NAO with any time lag was detected (Table 2).

In northern Norway, survival was positively linked to a positive winter NAO (warmer temperatures and higher storm activity, Table 1) with a lag of 2 years  $[R_{\text{Dev}}^2 = 0.32;$  slope on a logit scale =  $0.46 \pm 0.07$  SE; model  $\varphi(\text{NAO2})p_{h+t}$ ; Table 2; Fig. 2c] although also positively linked to winter NAO with a lag of 3 years  $[R_{\text{Dev}}^2 = 0.22;$  slope on a logit scale =  $0.53 \pm 0.09$  SE; model  $\varphi(\text{NAO3})p_{h+t}$ ; Table 2]. There was no relationship between the winter NAO with no time lag and survival [P = 0.79; model  $\varphi(\text{NAO})p_{h+t};$  Table 2].

# HETEROGENEITY BETWEEN EIDERS OF THE SAME POPULATION IN THEIR RESPONSE TO WINTER NAO

In the Canadian breeding colony, we found detectable heterogeneity in the survival response of the eiders to the winter NAO with no time lag. Indeed, including individual heterogeneity greatly improved the model fit [i.e. lowering QAIC by >15 units and higher QAIC weight; models  $\varphi(h*NAO)p_{h+t}$  vs.  $\varphi(NAO)p_{h+t}$ ; Table 2; Fig. 3], suggesting that different individuals (in terms of survival) are present in this population and respond differently to

the covariate. Although survival of all individuals responded negatively to the colder temperatures and stronger storms associated with positive winter NAO, the relationship between survival and the winter NAO differed between them. Indeed, in our model, the survival of c. 78%  $\pm$  0.06 SE of individuals (class H1) declined modwith increasing winter NAO (slope of erately  $-0.33 \pm 0.10$  SE on a logit scale), whereas the other class (H2) responded more strongly [slope of  $-1.98 \pm 0.75$  SE on a logit scale (Fig. 3)]. The average survival from these two classes of females  $[\phi(h*NAO), Table 2]$  differed by c. 10% (0.83  $\pm$  0.01 SE for class H1 corresponding to 78% of the females and  $0.91 \pm 0.02$  SE for class H2 corresponding to 22% of the females; P = 0.0001; Table S4 in Appendix S1). Their average detection probabilities were also different  $(0.58 \pm 0.02$  SE for class H1 and  $0.24 \pm 0.04$  SE for class H2; Table S4 in Appendix S1). These results prove the existence of heterogeneity, but are not evidence of two classes. However, using the post-hoc allocation probabilities (i.e. the probability of being associated to one of these two groups), we found that 54% (14 of 26) of the females tracked with satellite transmitters could be associated by our model to one of these two classes with a probability  $\geq 80\%$  (Table S3 in Appendix S1). Among these 14 females, 13 (93%) belonged to class H1 and 12 of them migrated to southwest Greenland and northern Labrador, which are areas similarly impacted by the winter NAO (Table 1).

In northern Norway, we detected individual heterogeneity in the survival response to the 2-years-lagged winter NAO with an additive effect  $[R_{\text{Dev}}^2 = 0.31; \text{ model } \varphi(\text{h+NAO2}) p_{\text{h}+t};$  Table 2], although this model was not markedly different from the model without heterogeneity in terms of QAICc  $[\varphi(\text{NAO2})p_{\text{h}+t}; \text{Table 2}]$ . This means that all individuals responded in the same way to the 2-years-lagged winter NAO fluctuations (same slope of  $0.46 \pm 0.09$  SE on

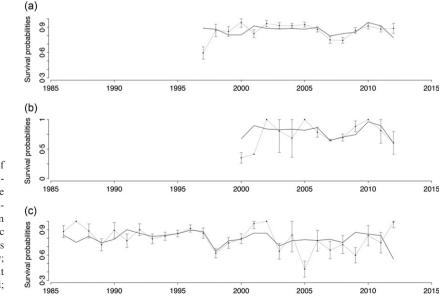
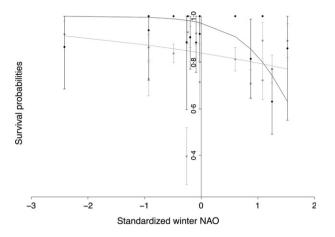


Fig. 2. Survival probabilities ( $\pm$ SE) of eiders breeding in (a) Canada (b) Svalbard, and (c) northern Norway from the time-dependent models (dashed line; models  $\varphi_t p_{h+t}$ ,  $\varphi_t p_{h+t}$ , and  $\varphi_t p_t$ ; Table S2 in Appendix S1) and winter North Atlantic Oscillation (NAO) models with a 2-years time lag [solid line; northern Norway; model  $\varphi$ (NAO2); Table 2] and without time lag [solid line; Canada and Svalbard; model  $\varphi$ (NAO); Table 2].

© 2017 The Authors. Journal of Animal Ecology © 2017 British Ecological Society, Journal of Animal Ecology, 86, 683–693



**Fig. 3.** Survival estimates (±SE) of adult females breeding in the Canadian Arctic (*y*-axis) from the time-dependent model with heterogeneity (isolated points; model  $\varphi_{h,t}p_{h+t}$ ; Table S2 in Appendix S1) and predicted lines from the winter North Atlantic Oscillation (NAO) model with heterogeneity [model  $\varphi(h*NAO)$ ; Table 2] as a function of the standardized winter NAO without time lag (*x*-axis). Group H1 estimates are in grey and group H2 estimates in black. No estimate of SE is provided by program E-SURGE for points on the boundary.

a logit scale), but some had a slightly higher survival on average than others ( $0.80 \pm 0.01$  SE vs.  $0.79 \pm 0.02$  SE).

# Discussion

# HETEROGENEITY BETWEEN POPULATIONS RESPONSE TO THE WINTER NAO

Female eider survival was associated with the winter NAO in all three populations examined. This adds to the growing body of evidence suggesting that large-scale climate variation influences seabird population dynamics (Grosbois & Thompson 2005; Harris et al. 2005; Sandvik et al. 2005; Hovinen et al. 2014; Descamps et al. 2015a). In each case, the winter NAO explained c. 30% of the inter-annual variation in survival rates. However, the underlying mechanisms seem to have differed between these three geographically dispersed populations (Fig. 1). The different associations between the winter NAO and survival were consistent with a previous study reporting a direct NAO effect on the female eider pre-laying body mass in the Canadian Arctic but a delayed effect in northern Norway (Descamps et al. 2010). In the present study, we found that the survival of the eiders breeding in Canada (and Svalbard) was negatively influenced by the winter NAO with no time lag, indicating direct effect of winter conditions. By contrast, survival of non-migratory eiders nesting in northern Norway was positively linked to winter NAO with lags of 2 or 3 years (Fig. 2).

As predicted, the association between survival and the winter NAO could be explained by the links between the winter NAO and local weather experienced by eiders on their wintering grounds. Indeed, eiders from the Canadian

Arctic, whose survival was negatively impacted by the direct winter NAO, migrated to wintering areas where high positive winter NAO values were associated with cold sea surface and air temperatures, as well as high storm activity. Similarly, eiders originating from Svalbard wintered in areas where high positive winter NAO values were associated with frequent storm activity (Table 1). Such conditions could directly lower eider overwinter survival. However, while low winter air and water temperatures may not necessarily be unfavourable to wintering eiders (Jenssen, Ekker & Bech 1989), storm activity may be detrimental. Storms can potentially increase costs of foraging (Heath & Gilchrist 2010) and lower energetic gain, or directly decrease survival. Moreover, storms can destroy bivalves' beds at shallow depths (Reusch & Chapman 1995; Carrington 2002; Carrington et al. 2009) and hence immediately decrease food availability. Previous studies have shown a negative association between the survival and winter storms among migratory Mediterranean Cory's shearwaters, a long-lived seabird (Boano, Brichetti & Foschi 2010; Genovart et al. 2013; Descamps et al. 2015b). The proximate mechanisms linking storms and seabird demographic parameters can likely vary among species and deserves further investigation.

By contrast, the survival of eiders breeding and wintering in sheltered fjords in northern Norway, where the winter NAO values were positively correlated with the sea surface and air temperatures (Table 1), was positively linked with lagged winter NAO. Such lagged effects likely reflect the indirect effect (through the food chain) of oceanographic conditions on the eider food availability and/or food quality (Menge, Chan & Lubchenco 2008; Descamps *et al.* 2010).

Although the observed inter-population heterogeneity can be explained by differences in the wintering locations (and thus winter conditions encountered), we suggest that migration tactics could also explain, at least in part, of the differences in the observed responses to the winter NAO. Unlike migrating eiders, the survival of resident eiders from northern Norway was not directly affected by winter conditions. As they do not have to deal with the high energetic and physiological costs of migration (e.g. Wikelski *et al.* 2003), they may enter the winter in better body condition (more energetic reserves), which could buffer variation in winter conditions. On the other hand, eiders breeding in the Canadian Arctic may be more vulnerable because they have to complete their fall migration before coping with relatively low temperatures and strong storms during winter.

# HETEROGENEITY AMONG EIDERS OF THE SAME POPULATION IN THEIR RESPONSE TO THE WINTER NAO

We expected intra-population heterogeneity in the survival response to the winter NAO fluctuations within the migratory Canadian population but not in resident birds in the northern Norway population. Our results support

these predictions. Indeed, individuals of the Canadian eider population respond differently to variation in winter conditions. Even if it is possible that the regressions results could be driven by some years, the models with heterogeneity were largely supported in terms of AIC. The survival of some eiders ('class' H1) was more affected (6 fold) by fluctuations in the winter NAO than others (slope of  $-0.33 \pm 0.10$  SE vs.  $-1.98 \pm 0.75$  SE on a logit scale). One possible explanation would involve different local effects of winter NAO on geographically distinct wintering grounds used by these birds (e.g., higher storm activity and potentially more challenging weather conditions in southern Atlantic Canada when compared with southwest Greenland, Table 1). Several results support this interpretation. First, even if the attribution of individuals to a particular group may be inaccurate (Pledger, Pollock & Norris 2003), the proportions of individuals associated to each group of our model (78% of individuals were in the group H1 compared with 22% in the group H2) were identical to the proportions of eiders using the two wintering areas (78% in southwest Greenland and 22% in southern Atlantic Canada), as shown by the previous study of Mosbech et al. (2006) with autumn migration satellite tracking of 18 females breeding at East Bay. Second, considering only individuals with a high assignment probability, 85% (n = 12/13) of the satellite tracked individuals associated with class H1 (based on capture history) overwintered under the exact same wintering conditions (i.e., southwest Greenland and northern Labrador). Under our hypothesis, these results suggest that individuals from class H1 would overwinter in southwest Greenland and northern Labrador. Their lower average survival probability (Table S4 in Appendix S1) could also be explained by higher harvesting pressure in Greenland compared with southern Atlantic Canada (Gilliland et al. 2009). To explain the link between detection and survival probabilities, we suggest that eiders wintering in a more favourable environment (in Greenland) would be in better average body condition when they arrive at the breeding grounds and would hence be more likely to initiate breeding than eiders wintering under less favourable conditions (F. Jean-Gagnon, P. Legagneux, G. Gilchrist, S. Bélanger, O.P. Love & J. Bêty, submitted). Higher breeding propensity very likely results in higher detection probability at the breeding colony. This remains speculative and further investigations would be needed.

Indeed, we recognize that interpreting hidden heterogeneity in the survival response to the environmental conditions can be difficult as many factors could contribute to inter-individual differences. For instance, intra-population heterogeneity could result from the cost of reproduction and its link to environmental conditions (Descamps *et al.* 2009) or age of individuals (Coulson *et al.* 2001), where, for example, the survival of senescent individuals would be more impacted by environmental conditions than prime-age ones. Therefore, while other alternatives may exist to explain our results, differences in migratory tactics are one likely explanation for the observed intraand inter-population heterogeneity. Indeed, in addition to the results in the Canadian population, eiders breeding and wintering in northern Norway faced the same winter environmental conditions and we found that the lagged winter conditions had the same impact (same slope) on survival of all birds. Thus, heterogeneity was not detected in the survival response to the winter NAO, but only in the survival with one group tending to have a slightly higher mean survival than the other. This could rather be explained by differences between the females in terms of reproduction cost and/or nesting habitats (e.g. sheltered vs. exposed females, Høyvik Hilde *et al.* 2016). Further investigations would be needed to better study such potential interactions.

# Conclusion

Our study led to two key findings. Within a given species, the response of birds to winter climate fluctuations can vary substantially; some populations were affected by the NAO directly in a given year, while another was affected indirectly, most likely through delayed changes in the food web. Also, the strength of the association between the survival and winter conditions can differ not only between populations (such as in Harris *et al.* 2005) but also among individuals within the same population, likely due, here, to variation in migration tactics. Our study is unique because we used a reverse procedure based on capture history: using individual data in post-hoc analyses could provide a way to confirm individual heterogeneity, *a priori* suspected, and identify its potential sources.

All results of our study taken together provide several clues to support our *a priori* hypothesis that the differences in individual life-history strategies would introduce individual heterogeneity in the survival response to winter conditions. The existence of such inter- and intra-population heterogeneities in the response to climatic fluctuations can affect the demographic modelling and viability analyses (Coulson *et al.* 2001; Kendall *et al.* 2011). Hence, to better understand and anticipate the effects of global changes, heterogeneity should be incorporated into population models when *a priori* knowledge and empirical tests support its existence.

Overall, the general modelling approach we used could be extended to any other discipline where, in addition to large CMR dataset, individual information is available to confirm the potential 'hidden' groups present among or within populations. This could open applications and perspectives, particularly in population ecology. Not only to better understand migratory connectivity, which is particularly challenging because of the difficulty to follow each individual and population year round (Webster *et al.* 2002), and which could be related to genetic variance among groups (Sonsthagen *et al.* 2009) and its link with life-history differences; but also for example in eco-epidemiology (Bansal, Grenfell & Meyers 2007) or disease ecology studies (Lloyd-Smith *et al.* 2005) as soon as heterogeneity is suspected. One could imagine detecting groups from CMR data and combine them with satellite telemetry, genetic analyses, stable isotope information or serological data that may allow validation of the classification of individuals as a function of their wintering area, feeding behaviour or physiological and immunological status.

# Authors' contributions

L.G., S.D., R.P. and J.B. conceived the ideas and designed methodology; S.A.H., K.E.E., G.G. and G.W.G. provided the data; L.G. analysed the data; L.G. led the writing of this paper. All authors contributed critically to the drafts and gave final approval for publication.

# Acknowledgements

We thank all of the summer research assistants who worked at the three research locations. I. Buttler and R. Kelly for data management of the Canadian population and their valuable help at different stages of this study. We particularly thank Michel D.S. Mesquita who provided constructive comments on a first draft. We thank B. Moe for providing data/ advice on the Svalbard population migration. The study in Canada was supported by Environment Canada, Nunavut Wildlife Management Board, Greenland Institute of Natural Resources, Polar Continental Shelf Project, FORNT, Canadian Network of Centres of Excellence-ArcticNet, NSERC-CRSNG, and the Department of Indian Affairs and Northern Canada. The study in Norway was supported by the Norwegian Research Council, Univ. of Tromsø, Norwegian Institute for Nature Research, Norwegian Directorate for Nature Management and SEAPOP-program (www. seapop.no). The study in Svalbard was supported by the Norwegian Polar Institute and program MOSJ (www.mosj.no). The Canadian Council on Animal Care has approved this research.

# Data accessibility

Data available from the Dryad Digital Repository https://doi.org/10.5061/ dryad.n026d (Guéry *et al.* 2017).

# References

- Alves, J.A., Gunnarsson, T.G., Hayhow, D.B., Appleton, G.F., Potts, P.M., Sutherland, W.J. & Gill, J.A. (2013) Costs, benefits, and fitness consequences of different migratory strategies. *Ecology*, 94, 11–17.
- Baillie, S.R. & Milne, H. (1982) The influence of female age on breeding in the Eider Somateria mollissima. Bird Study, 29, 55–66.
- Bansal, S., Grenfell, B.T. & Meyers, L.A. (2007) When individual behaviour matters: homogeneous and network models in epidemiology. *Jour*nal of the Royal Society Interface, 4, 879–891.
- Barbraud, C. (2010) Forçage environnemental et prédateurs marins endothermes de l'Océan Austral: effets des changements climatiques récents et des pêcheries industrielles sur les populations. Doctoral dissertation, Université Paul Sabatier-Toulouse III, Toulouse, France.
- Boano, G., Brichetti, P. & Foschi, U. (2010) 'La Niña'-driven Atlantic storms affect winter survival of Mediterranean Cory's Shearwaters. *Italian Journal of Zoology*, 77, 460–468.
- Burnham, K.P. & Anderson, D.R. (2003) Model selection and Multimodel Inference: A Practical Information-Theoretic Approach. Springer Science & Business Media, New York, NY, USA.
- Burnham, K., Anderson, D., White, G., Brownie, C. & Pollock, K. (1987) Design and Analysis Methods for Fish Survival Experiments Based on Release-Recapture. American Fisheries Society Monograph 5, Bethesda, MD, USA.
- Bustnes, J. & Erikstad, K. (1993) Site-fidelity in breeding common eider Somateria mollissima females. Ornis Fennica, 70, 11–16.
- Buttler, E. (2009) Avian cholera among arctic breeding common eiders Somateria mollissima: temporal dynamics and the role of handling stress in reproduction and survival. MSc Dissertation, Carleton University, Ottawa, ON, Canada.
- Carrington, E. (2002) Seasonal variation in the attachment strength of blue mussels: causes and consequences. *Limnology and Oceanography*, 47, 1723–1733.

- Carrington, E., Moeser, G.M., Dimond, J., Mello, J.J. & Boller, M.L. (2009) Seasonal disturbance to mussel beds: field test of a mechanistic model predicting wave dislodgment. *Limnology and Oceanography*, 54, 978–986.
- Choquet, R. & Nogue, E. (2011) E-surge 1.8 User's Manual (CEFE, Montpellier, France). Technical report, CEFE, Montpellier, France.
- Choquet, R., Rouan, L. & Pradel, R. (2009) Program E-SURGE: a software application for fitting multievent models. *Modeling Demographic Pro*cesses in Marked Populations, Vol. 3 (eds D.L. Thomson, E.G. Cooch & M.J. Conroy), Springer Science & Business Media, New York, NY, USA.
- Choquet, R., Lebreton, J.D., Gimenez, O., Reboulet, A.M. & Pradel, R. (2009) U-CARE: utilities for performing goodness of fit tests and manipulating CApture–REcapture data. *Ecography*, **32**, 1071–1074.
- Coulson, T., Catchpole, E., Albon, S., Morgan, B., Pemberton, J., Clutton-Brock, T., Crawley, M. & Grenfell, B. (2001) Age, sex, density, winter weather, and population crashes in Soay sheep. *Science*, 292, 1528–1531.
- Descamps, S., Gilchrist, H.G., Bêty, J., Buttler, E.I. & Forbes, M.R. (2009) Costs of reproduction in a long-lived bird: large clutch size is associated with low survival in the presence of a highly virulent disease. *Biology Letters*, 5, 278–281.
- Descamps, S., Yoccoz, N.G., Gaillard, J.M., Gilchrist, H.G., Erikstad, K.E., Hanssen, S.A., Cazelles, B., Forbes, M.R. & Bety, J. (2010) Detecting population heterogeneity in effects of North Atlantic Oscillations on seabird body condition: get into the rhythm. *Oikos*, **119**, 1526– 1536.
- Descamps, S., Jenouvrier, S., Gilchrist, H.G. & Forbes, M.R. (2012) Avian Cholera, a threat to the viability of an Arctic Seabird Colony? *PLoS ONE*, 7, e29659.
- Descamps, S., Tarroux, A., Lorentsen, S.H., Love, O.P., Varpe, Ø. & Yoccoz, N.G. (2015a) Large-scale oceanographic fluctuations drive Antarctic petrel survival and reproduction. *Ecography*, **38**, 1–10.
- Descamps, S., Tarroux, A., Varpe, Ø., Yoccoz, N.G., Tveraa, T. & Lorentsen, S.H. (2015b) Demographic effects of extreme weather events: snow storms, breeding success, and population growth rate in a longlived Antarctic seabird. *Ecology and Evolution*, 5, 314–325.
- Fast, P.L.F., Fast, M., Mosbech, A., Sonne, C., Gilchrist, H.G. & Descamps, S. (2011) Effects of implanted satellite transmitters on behavior and survival of female common eiders. *Journal of Wildlife Management*, 75, 1553–1557.
- Forchhammer, M.C., Post, E., Stenseth, N.C. & Boertmann, D.M. (2002) Long-term responses in arctic ungulate dynamics to changes in climatic and trophic processes. *Population Ecology*, 44, 113–120.
- Genovart, M., Sanz-Aguilar, A., Fernández-Chacón, A., Igual, J.M., Pradel, R., Forero, M.G. & Oro, D. (2013) Contrasting effects of climatic variability on the demography of a trans-equatorial migratory seabird. *Journal of Animal Ecology*, 82, 121–130.
- Gillett, N.P., Graf, H.F. & Osborn, T.J. (2003) Climate change and the North Atlantic oscillation. *The North Atlantic Oscillation: Climatic Significance and Environmental Impact* (eds J.W. Hurrell, Y. Kushnir, G. Ottersen & M. Visbeck), *Geophysical Monograph Series*, **134**, 193–209.
- Gilliland, S.G., Gilchrist, G., Rockwell, R., Robertson, G.J., Savard, J.-P.L., Merkel, F. & Mosbech, A. (2009) Evaluating the sustainability of harvest among northern common eiders *Somateria mollissima borealis* in Greenland and Canada. *Wildlife Biol*, 15, 24–36.
- Grosbois, V. & Thompson, P.M. (2005) North Atlantic climate variation influences survival in adult fulmars. *Oikos*, 109, 273–290.
- Grosbois, V., Gimenez, O., Gaillard, J.M., Pradel, R., Barbraud, C., Clobert, J., Møller, A. & Weimerskirch, H. (2008) Assessing the impact of climate variation on survival in vertebrate populations. *Biological Reviews*, 83, 357–399.
- Guéry, L., Descamps, S., Pradel, R., Hanssen, S.A., Erikstad, K.E., Gabrielsen, G.W., Gilchrist, H.G. & Bêty, J. (2017) Data from: Hidden survival heterogeneity of three Common eider populations in response to climate fluctuations. *Dryad Digital Repository*, https://doi.org/10.5061/ drvad.n026d.
- Hallett, T., Coulson, T., Pilkington, J., Clutton-Brock, T., Pemberton, J. & Grenfell, B. (2004) Why large-scale climate indices seem to predict ecological processes better than local weather. *Nature*, 430, 71–75.
- Hanssen, S.A., Gabrielsen, G.W., Bustnes, J.O. *et al.* (2016) Migration strategies of common eiders from Svalbard: implications for bilateral conservation management. *Polar Biology*, **39**, 2179–2188.
- Harris, M.P., Anker-Nilssen, T., McCleery, R.H., Erikstad, K.E., Shaw, D.N. & Grosbois, V. (2005) Effect of wintering area and climate on the

survival of adult Atlantic puffins *Fratercula arctica* in the eastern Atlantic. *Marine Ecology Progress Series*, **297**, 283–296.

- Heath, J.P. & Gilchrist, H.G. (2010) When foraging becomes unprofitable: energetics of diving in tidal currents by common eiders wintering in the Arctic. *Marine Ecology Progress Series*, **403**, 279–290.
- Hovinen, J.E., Welcker, J., Descamps, S., Strøm, H., Jerstad, K., Berge, J. & Steen, H. (2014) Climate warming decreases the survival of the little auk (*Alle alle*), a high Arctic avian predator. *Ecology and Evolution*, 4, 3127–3138.
- Høyvik Hilde, C., Pélabon, C., Guéry, L., Gabrielsen, G.W. & Descamps, S. (2016) Mind the wind: microclimate effects on incubation effort of an arctic seabird. *Ecology and Evolution*, 6, 1914–1921.
- Hurrell, J.W. & Deser, C. (2009) North Atlantic climate variability: the role of the North Atlantic Oscillation. *Journal of Marine Systems*, 79, 231–244.
- Hurrell, J.W. & Deser, C. (2015) Northern Hemisphere climate variability during winter: looking back on the work of Felix Exner. *Meteorologische Zeitschrift*, 24, 113–118.
- Hurrell, J.W., Kushnir, Y., Ottersen, G. & Visbeck, M. (2003) *The North Atlantic Oscillation: Climate Significance and Environmental Impact* (ed. G.M. Series). American Geophysical Union, Washington, DC, USA.
- Jenouvrier, S., Thibault, J.-C., Viallefont, A., Vidal, P., Ristow, D., Mougin, J.-L., Brichetti, P., Borg, J.J. & Bretagnolle, V. (2009) Global climate patterns explain range-wide synchronicity in survival of a migratory seabird. *Global Change Biology*, **15**, 268–279.
- Jenssen, B.M., Ekker, M. & Bech, C. (1989) Thermoregulation in winteracclimatized common eiders (*Somateria mollissima*) in air and water. *Canadian Journal of Zoology*, 67, 669–673.
- Kendall, B.E., Fox, G.A., Fujiwara, M. & Nogeire, T.M. (2011) Demographic heterogeneity, cohort selection, and population growth. *Ecol*ogy, **92**, 1985–1993.
- Lebreton, J.D., Burnham, K.P., Clobert, J. & Anderson, D.R. (1992) Modeling survival and testing biological hypotheses using marked animals: a unified approach with case studies. *Ecological Monographs*, 62, 67–118.
- Lehikoinen, A., Kilpi, M. & Öst, M. (2006) Winter climate affects subsequent breeding success of common eiders. *Global Change Biology*, 12, 1355–1365.
- Lloyd-Smith, J.O., Schreiber, S.J., Kopp, P.E. & Getz, W.M. (2005) Superspreading and the effect of individual variation on disease emergence. *Nature*, **438**, 355–359.
- Menge, B.A., Chan, F. & Lubchenco, J. (2008) Response of a rocky intertidal ecosystem engineer and community dominant to climate change. *Ecology Letters*, 11, 151–162.
- Møller, A.P., Fiedler, W. & Berthold, P. (2010) *Effects of Climate Change on Birds*. Oxford University Press, New York, NY, USA.
- Morrissette, M., Bêty, J., Gauthier, G., Reed, A. & Lefebvre, J. (2010) Climate, trophic interactions, density dependence and carry-over effects on the population productivity of a migratory Arctic herbivorous bird. *Oikos*, **119**, 1181–1191.
- Mosbech, A., Gilchrist, G., Merkel, F., Sonne, C., Flagstad, A. & Nyegaard, H. (2006) Year-round movements of Northern Common Eiders *Somateria mollissima* borealis breeding in Arctic Canada and West Greenland followed by satellite telemetry. *Ardea*, 94, 651–665.
- Norris, D.R., Marra, P.P., Kyser, T.K., Sherry, T.W. & Ratcliffe, L.M. (2004) Tropical winter habitat limits reproductive success on the temperate breeding grounds in a migratory bird. *Proceedings of the Royal Society of London B: Biological Sciences*, 271, 59–64.
- Oro, D. (2014) Seabirds and climate: knowledge, pitfalls, and opportunities. *Frontiers in Ecology and Evolution*, **2**, 79.
- Péron, G., Crochet, P.A., Choquet, R., Pradel, R., Lebreton, J.D. & Gimenez, O. (2010) Capture–recapture models with heterogeneity to study survival senescence in the wild. *Oikos*, 119, 524–532.
- Pledger, S., Pollock, K.H. & Norris, J.L. (2003) Open capture-recapture models with heterogeneity: I. Cormack-Jolly-Seber Model. *Biometrics*, 59, 786–794.
- Pradel, R. (1993) Flexibility in survival analysis from recapture data: handling trap-dependence. *Marked Individuals in the Study of Bird Population* (eds J.D. Lebreton & P.M. North), pp. 29–37. Birkhauser Verlag, Basel, Switzerland.
- Pradel, R. (2005) Multievent: an extension of multistate capture–recapture models to uncertain states. *Biometrics*, 61, 442–447.
- Pradel, R., Gimenez, O. & Lebreton, J.-D. (2005) Principles and interest of GOF tests for multistate capture–recapture models. *Animal Biodiver*sity and Conservation, 28, 189–204.

- Pradel, R., Hines, J.E., Lebreton, J.-D. & Nichols, J.D. (1997) Capturerecapture survival models taking account of transients. *Biometrics*, 53, 60–72.
- Pradel, R., Choquet, R., Lima, M.A., Merritt, J. & Crespin, L. (2009) Estimating population growth rate from capture-recapture data in presence of capture heterogeneity. *Journal of Agricultural, Biological, and Environmental Statistics*, 15, 248–258.
- Reusch, T.B.H. & Chapman, A.R.O. (1995) Storm effects on eelgrass (Zostera marina L.) and blue mussel (Mytilus edulis L.) beds. Journal of Experimental Marine Biology and Ecology, 192, 257–271.
- Sandvik, H., Coulson, T. & Sæther, B.E. (2008) A latitudinal gradient in climate effects on seabird demography: results from interspecific analyses. *Global Change Biology*, 14, 703–713.
- Sandvik, H. & Erikstad, K.E. (2008) Seabird life histories and climatic fluctuations: a phylogenetic-comparative time series analysis of North Atlantic seabirds. *Ecography*, **31**, 73–83.
- Sandvik, H., Erikstad, K.E., Barrett, R.T. & Yoccoz, N.G. (2005) The effect of climate on adult survival in five species of North Atlantic seabirds. *Journal of Animal Ecology*, 74, 817–831.
- Schultner, J., Kitaysky, A., Gabrielsen, G., Hatch, S. & Bech, C. (2013) Differential reproductive responses to stress reveal the role of life-history strategies within a species. *Proceedings of the Royal Society of London B: Biological Sciences*, 280, 2013–2090.
- Sedinger, J.S., Schamber, J.L., Ward, D.H., Nicolai, C.A. & Conant, B. (2011) Carryover effects associated with winter location affect fitness, social status, and population dynamics in a long-distance migrant. *The American Naturalist*, **178**, E110–E123.
- Sonsthagen, S.A., Talbot, S.L., Lanctot, R.B., Scribner, K.T. & McCracken, K.G. (2009) Hierarchical spatial genetic structure of Common Eiders (*Somateria mollissima*) breeding along a migratory corridor. *Auk*, **126**, 744–754.
- Stenseth, N.C. & Mysterud, A. (2005) Weather packages: finding the right scale and composition of climate in ecology. *Journal of Animal Ecology*, 74, 1195–1198.
- Stenseth, N.C., Ottersen, G., Hurrell, J.W., Mysterud, A., Lima, M., Chan, K.S., Yoccoz, N.G. & Adlandsvik, B. (2003) Review article. Studying climate effects on ecology through the use of climate indices: the North Atlantic Oscillation, El Nino Southern Oscillation and beyond. *Proceedings of the Royal Society of London. Series B: Biological Sciences*, 270, 2087–2096.
- Straile, D. & Stenseth, N.C. (2007) The North Atlantic Oscillation and ecology: links between historical time-series, and lessons regarding future climate warming. *Climate Research*, 34, 259–262.
- Thompson, P.M. & Grosbois, V. (2002) Effects of climate variation on seabird population dynamics. *Directions in Science*, 1, 51–52.
- Webster, M.S., Marra, P.P., Haig, S.M., Bensch, S. & Holmes, R.T. (2002) Links between worlds: unraveling migratory connectivity. *Trends in Ecology & Evolution*, 17, 76–83.
- Wikelski, M., Tarlow, E.M., Raim, A., Diehl, R.H., Larkin, R.P. & Visser, G.H. (2003) Avian metabolism: costs of migration in free-flying songbirds. *Nature*, 423, 704.
- Zipkin, E.F., Gardner, B., Gilbert, A.T., O'Connell, A.F., Royle, J.A. & Silverman, E.D. (2010) Distribution patterns of wintering sea ducks in relation to the North Atlantic Oscillation and local environmental characteristics. *Oecologia*, 163, 893–902.

Received 27 July 2016; accepted 5 January 2017 Handling Editor: Jean-Michel Gaillard

# **Supporting Information**

Details of electronic Supporting Information are provided below.

**Appendix S1.** Supporting tables including goodness-of-fit tests results, results of the first step of the model selection procedure, PTT-wearing female informations, comparison of demographic rates, results with 3 heterogeneity classes and the model structure description.

**Appendix S2.** Practical implementation in the E-SURGE program of multi-event models with dependent heterogeneity in the survival and detection probabilities.